Essentials

2020 Edition





OficeMart

#Sololosmejoresmuebles

Quick & Easy Online Ordering





Account Set-Up

If you already have a Plymold account you can set-up an on-line account to get your discount on all web orders. Simply set-up an account on our website and then send your company name and the associated e-mail address to dealersales@plymold. com and request your existing discount. We'll let you know when you're ready to get shopping – please allow 24 hours.

Fill Your Cart

Browse products or search for a specific part number to find your desired products Select finishes and quantity then add the product to your cart.

ESSENTIALSAT A GLANCE

Chairs & Barstools	p. 04	Waste Receptacles	p. 74
Table Tops & Bases	p. 30	Outdoor Furniture	p. 76
Booth Seating	p. 46	Finish Options	p. 80
Cafeteria Seating	p. 60		





Check-Out

You have the option to create an account or check-out as a guest. Enter your shipping information and get your freight calculated. You can also add extras such as lift-gate or call before delivery. We accept Visa, Mastercard, Discover, and American Express. Your information is safe on our encrypted, secure site.

Shipping

Approximate lead times are listed on each item and orders will be sent complete. You'll receive an order acknowledgement from us when your order is entered into our production schedule and will show an approximate ship date.

No minimum order charges!

Questions?? Contact our Customer Support team at dealersales@plymold.com.

Legacy Series

This chair and companion barstool feature a seamless laminate seat with a durable powder coated steel frame.

Powder Coated Steel Frame
Four Laminate Options
1 Year Warranty









STANDARD FINISHES



Print reproduction may impact color representation. Samples may be available. Minimum order quantity is 16 total.

PRODUCTS

\sim	L - : -	- /
C	naır	1

Laminate	6771	17"w x 20.5"d x 33"h	15 lbs ea	2 pc/ctn	\$534
Barstool /					
Laminate	6773	17"w x 20.5"d x 45.5"h	18 lbs ea	1 pc/ctn	\$590





Aspen Series

Rugged, modern and elegant all describe the Aspen Series. A sophisticated blend of metal and wood that is hard not to notice.

Powder Coated Steel Frame Solid Beech Seat & Back 1 Year Warranty



Two Color Combinations Available

Pewter frame / Cherry back & seat

Red frame / Truffle back & seat











STANDARD FINISHES

Stains / As a natural product with unique qualities, wood grain may impact final color.

Metal Paint /



Availableonly in the stain/ paint combinations shown

Print reproduction may impact color representation. Samples may be available.

PRODUCTS

Chair /

Cherry Seat & Back w/ Pewter Frame Truffle Seat & Back w/ Red Frame	C5001 C5001R	17"w x 21"d x 33"h 17"w x 21"d x 33"h	29 lbs ea 29 lbs ea	2 pc/ctn 2 pc/ctn	\$451 \$464
Barstool /					
Cherry Seat & Back w/ Pewter Frame	B5003	17"w x 21"d x 45"h	35 lbs ea	1 pc/ctn	\$548
Truffle Seat & Back w/ Red Frame	B5003R	17"w x 21"d x 45"h	35 lbs ea	1 pc/ctn	\$581





Paris Series

The industrial styling of the Parisseries is manufactured for commercial use. It's passed our durability testing and is built to last.

Powder Coated Steel Frame
Red or Galvanized Paint Option
1 Year Color Warranty
Indoor Use Only





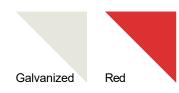






STANDARD FINISHES

Metal Paint /



Print reproduction may impact color representation. Samples may be available.

Product is sold in multiples of 4. Full cartons only.

PRODUCTS

<i>(</i> ''	hai	ırc /
u	ıа	11 O /

Red	C8201R	17.25"w x 19.5"d x 33.25"h	13 lbs ea	4 pc/ctn	\$155
Galvanized	C8201G	17.25"w x 19.5"d x 33.25"h	13 lbs ea	4 pc/ctn	\$199
Backless Barstools /					
Red	B8202R	19.5"w x 19.5"d x 30.25"h	16 lbs ea	4 pc/ctn	\$160
Galvanized	B8202G	19.5"w x 19.5"d x 30.25"h	16 lbs ea	4 pc/ctn	\$203
Barstools /					
Red	B8203R	19.5"w x 19.75"d x 45.5"h	20 lbs ea	4 pc/ctn	\$199
Galvanized	B8203G	19.5"w x 19.75"d x 45.5"h	20 lbs ea	4 pc/ctn	\$245

Simple back attachment required on the B8203

Slight manufacturing marks are part of this product's appeal and do not impact its durability.





Calais

The sophisticated cousin of our popular Paris Series, the Calais is just as strong and available in a rainbow of colors. Powder Coated Steel Frame
1 Year Warranty
Indoor Use Only
Variety of Color Options

Assembled and Finished in the U.S.A.











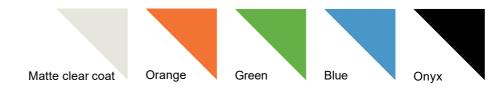


B8303



STANDARD FINISHES

Metal Paint /



Print reproduction may impact color representation. Samples may be available.

Additional colors can be ordered, call for details. Product is sold in multiples of 4.

Minimum order quantity is 20 total, can be different colors or frames.

Include desired color after the part number when ordering.

Slight manufacturing marks are part of this product's appeal and do not impact its durability.

PRODUCTS

-		,
	haire	1
\mathbf{c}	hairs	/

Side Chair	C8301	17"w x 18.5"d x 34"h	11 lbs ea	4 pc/ctn	\$242
Dining Height Stool	C8302	15.5"w x 15.5"d x 17.5"h	8 lbs ea	4 pc/ctn	\$199
Arm Chair	C8311	20.25"w x 19"d x 28.5"h	11 lbs ea	4 pc/ctn	\$252
Barstools /					
D 11 D 11	Bassa	40.5" 40.5" 00.5"	44.0		***
Backless Barstool	B8302	16.5"w x 16.5"d x 29.5"h	11 lbs ea	4 pc/ctn	\$231
High Back Barstool	B8303	18"w x 18.75"d x 44.25"h	15 lbs ea	1 pc/ctn	\$285
Low Back Barstool	B8304	17"w x 14.75"d x 39"h	20 lbs ea	1 pc/ctn	\$276





Tahoe

The silver frame on the Tahoe series lends a contemporary feel whether finished with a solid wood or upholstered seat. It's a perfect fit for everything from a cafeteria to an upscale eatery.

Powder Coated Steel Frame
Solid Beech Seat or 2.5" Padded seat option
1 Year Warranty

Assembled and Finished in the U.S.A.











STANDARD FIN SHIES Bestselling colors are shown. Additional options may be available on pages 80-84.

Stains / As a natural product with unique qualities, wood grain may impact final color. Natural Pearwood Fawn Rosewood Truffle Black Vinyl Upholstery / Vinyls included have been tested to exceed 100,000 double rubs. American Beauty Hunter Black Green Bucksuede Blue Jay Fudge Metal Paint / Silver Bullet

Print reproduction may impact color representation. Samples may be available.

PRODUCTS

Chairs /

Vinyl Padded Seat	C9801PS	17"w x 18"d x 34.5"h	15 lbs	2 pc/ctn	\$420
Wood Saddle Seat	C9801SS	17"w x 18"d x 34.5"h	15 lbs	2 pc/ctn	\$384
Barstools /					
Vinyl Padded Seat	B9803PS	17.25"w x 19"d x 45.5"h	15 lbs	1 pc/ctn	\$479
Wood Saddle Seat	B9803SS	17.25"w x 19"d x 45.5"h	15 lbs	1 pc/ctn	\$455





Latitude

The narrow tube back of the Latitude provides a contemporary look that's pretty comfy too.

Powder Coated Steel Frame Solid Beech Seat or 2.5" Padded seat option 1 Year Warranty

Assembled and Finished in the U.S.A.











STANDARD FINISHES Bestselling colors are shown. Additional options may be available on pages 80-84.

Stains / As a natural product with unique qualities, wood grain may impact final color. Natural Pearwood Fawn Rosewood Truffle Black Vinyl Upholstery / Vinyls included have been tested to exceed 100,000 double rubs. American Hunter Black Beauty Blue Jay Green Fudge Bucksuede Metal Paint /

Print reproduction may impact color representation. Samples may be available.

Onyx

PRODUCTS

Chairs /

Vinyl Padded Seat	C5301PS	17.75"w x 21"d x 35"h	15 lbs	2 pc/ctn	\$468
Wood Saddle Seat	C5301SS	17.75"w x 21"d x 35"h	15 lbs	2 pc/ctn	\$443
Barstools /					
Vinyl Padded Seat	B5303PS	17.5"w x 21"d x 42.5"h	15 lbs	1 pc/ctn	\$479
Wood Saddle Seat	B5303SS	17.5"w x 21"d x 42.5"h	15 lbs	1 pc/ctn	\$455





Encore

The American made version of the Quattro with our Onyx Black finish and solid Oak seat.

Steel Powder Coated Frame Solid Oak, Padded or Composite Seat Option 1 Year Seat Warranty 5 Year Frame Warranty

















STANDARD FINISHES Bestselling colors are shown. Additional options may be available on pages 80-84.

Stains / As a natural product with unique qualities, wood grain may impact final color. Natural Pearwood Rosewood Truffle Fawn Black Vinyl Upholstery / Vinyls included have been tested to exceed 100.000 double rubs. American Hunter Bucksuede Black Blue Jay Fudge Beauty Green Metal Paint / Onyx

Print reproduction may impact color representation. Samples may be available.

PRODUCTS

Chairs /

Vinyl Padded Seat	6731PS	16"w x 18"d x 31.25"h	22 lbs	2 pc/ctn	\$232
Wood Saddle Seat	6731SS	16"w x 18"d x 31.25"h	24 lbs	2 pc/ctn	\$390
Composite Seat	6731CS	16"w x 18"d x 31.25"h	23 lbs	2 pc/ctn	\$390
Barstools /					
Vinyl Padded Seat Wood Saddle Seat Composite Seat	6733PS	16.25"w x 17.5"dx 43.25"h	31 lbs	1 pc/ctn	\$274
	6733SS	16.25"w x 17.5"dx 43.25"h	33 lbs	1 pc/ctn	\$403
	6733CS	16.25"w x 17.5"dx 43.25"h	32 lbs	1 pc/ctn	\$403

Pricing subject to change based on global steel markets







Quattro Ladderback

The clearcoat finish reveals the metal brazing marks which adds to the industrial vibe of the Quattro.

Steel Tube Back Frame
Solid Beech Seat in Natural
1 Year Warranty
Clearcoat Metal Finish







STANDARRD FINISHHES The Quattro is only available with a Natural stain Beech wood seat.

Stains / As a natural product with unique qualities, wood grain may impact final color.



Print reproduction may impact color representation. Samples may be available.

PRODUCTS

Chairs /

Wood Saddle Seat C3251WS 17.5"w x 18"d x 31.25"h 23 lbs ea 2 pc/ctn \$264

Barstools /

Wood Saddle Seat 17.5"w x 18"d x 42"h 28 lbs ea B3253WS 1 pc/ctn \$314







Quest Ladderback

This solid workhorse is equally at home in a coffee shop or the corner pub. Our bestseller year in and year out.

Steel Strap Back Frame
Solid Oak, Padded or Composite Seat Option
1 Year Seat Warranty
5 Year Frame Warranty











STANDARD FINISHES Bestselling colors are shown. Additional options may be available on pages 80-84.



Print reproduction may impact color representation. Samples may be available.

PRODUCTS					
Chairs /					
Vinyl Padded Seat	6711PS	16.25"w x 17"d x 32"h	21 lbs ea	2 pc/ctn	\$245
Wood Saddle Seat	6711SS	16.25"w x 17"d x 32"h	23 lbs ea	2 pc/ctn	\$371
Composite Seat	6711CS	16.25"w x 17"d x 32"h	20 lbs ea	2 pc/ctn	\$371
Barstools /					
Vinyl Padded Seat	6713PS	16.25"w x 18"d x 43"h	36 lbs ea	1 pc/ctn	\$312
Wood Saddle Seat	6713SS	16.25"w x 18"d x 43"h	33 lbs ea	1 pc/ctn	\$441
Composite Seat	6713CS	16.25"w x 18"d x 43"h	32 lbs ea	1 pc/ctn	\$441

Quest Rowback & Solidback

Its distinctive combination of wood and metal along with its compact dimensions make the Rowback indispensable in any number of venues.

Steel with Oak Veneer Back
Solid Oak, Padded or Composite Seat Options
1 Year Seat & Back Warranty
5 Year Frame Warranty







Chair 6761SSF



Barstool 6763SSF



Chair 6761PSC



Barstool 6763PSC



Chair 6761CSF



Barstool 6763CSC

STANDARD FINISHES Bestselling colors are shown. Additional options may be available on pages 80-84.



Print reproduction may impact color representation. Samples may be available.

PRODUCTS

Chairs /

Rowback Vinyl Padded Seat	6761PSC	18"w x 18"d x 31.25"h	23 lbs ea	2 pc/ctn	\$283
Rowback Wood Saddle Seat	6761SSC	18"w x 18"d x 31.25"h	25 lbs ea	2 pc/ctn	\$418
Rowback Composite Seat	6761CSC	18"w x 18"d x 31.25"h	24 lbs ea	2 pc/ctn	\$418
Solidback Vinyl Padded Seat	6761PSF	18"w x 18"d x 31.25"h	23 lbs ea	2 pc/ctn	\$283
Solidback Wood Saddle Seat	6761SSF	18"w x 18"d x 31.25"h	25 lbs ea	2 pc/ctn	\$418
Solidback Composite Seat	6761CSF	18"w x 18"d x 31.25"h	24 lbs ea	2 pc/ctn	\$418
Barstools /					
Rowback Vinyl Padded Seat	6763PSC	16.25"w x 17.5"dx 41.5"h	32 lbs ea	1 pc/ctn	\$367
Rowback Wood Saddle Seat	6763SSC	16.25"w x 17.5"d x 41.5"h	34 lbs ea	1 pc/ctn	\$529
Rowback Composite Seat	6763CSC	16.25"w x 17.5"d x 41.5"h	33 lbs ea	1 pc/ctn	\$529
Solidback Vinyl Padded Seat	6763PSF	16.25"w x 17.5"d x 41.5"h	32 lbs ea	1 pc/ctn	\$367
Solidback Wood Saddle Seat	6763SSF	16.25"w x 17.5"d x 41.5"h	34 lbs ea	1 pc/ctn	\$529
Solidback Composite Seat	6763CSF	16.25"w x 17.5"dx 41.5"h	33 lbs ea	1 pc/ctn	\$529




Mediterranean Kidneyback


Humble and handsome, the kidneyback chair provides a clean aesthetic that only a traditional design can.

Steel with Oak Veneer Back
Solid Oak, Padded or Composite Seat
1 Year Seat & Back Warranty
5 Year Frame Warranty











STANDARD FINISHES Bestselling colors are shown. Additional options may be available on pages 80-84.



Print reproduction may impact color representation. Samples may be available.

PRODUCTS					
Chairs /					
Vinyl Padded Seat	6751PS	18"w x 18"d x 31.75"h	23 lbs ea	2 pc/ctn	\$375
Wood Saddle Seat	6751SS	18"w x 18"d x 31.75"h	25 lbs ea	2 pc/ctn	\$444
Composite Seat	6751CS	18"w x 15"d x 31.75"h	24 lbs ea	2 pc/ctn	\$444
Barstools /					
Vinyl Padded Seat	6753PS	18"w x 18"d x 44"h	32 lbs ea	1 pc/ctn	\$452
Wood Saddle Seat	6753SS	18"w x 18"d x 44"h	34 lbs ea	1 pc/ctn	\$527
Composite Seat	6753CS	18"w x 18"d x 44"h	33 lbs ea	1 pc/ctn	\$527



Spectrum & Harmony

This series combines the style of a traditional bentwood chair with the durability of steel.

Originating in the mid-nineteenth century, they never go out of style.

Powder Coated Steel Frame
Padded or Composite Seat
1 Year Seat Warranty
5 Year Frame Warranty











STANDARD FINISHES Bestselling colors are shown. Additional options may be available on pages 80-84.



Print reproduction may impact color representation. Samples may be available.

PRODUCTS					
Spectrum Chairs /					
Vinyl Padded Seat	6111PS	16"w x 20"d x 35"h	19 lbs ea	2 pc/ctn	\$168
Composite Seat	6111CS	16"w x 20"d x 35"h	18 lbs ea	2 pc/ctn	\$262
Spectrum Barstools /					
Vinyl Padded Seat	6113PS	16"w x 22.5"d x 46.5"h	28 lbs ea	1 pc/ctn	\$256
Composite Seat	6113CS	16"w x 22.5"d x 46.5"h	29 lbs ea	1 pc/ctn	\$354
Harmony Chairs /					
Vinyl Padded Seat	6121PS	16"w x 20"d x 35.25"h	19 lbs ea	2 pc/ctn	\$168
Composite Seat	6121CS	16"w x 20"d x 35.25"h	20 lbs ea	2 pc/ctn	\$262
Harmony Barstools /					
Vinyl Padded Seat	6123PS	16"w x 22.5"d x 46.5"h	28 lbs ea	1 pc/ctn	\$256
Composite Seat	6123CS	16"w x 22.5"d x 46.5"h	29 lbs ea	1 pc/ctn	\$354

Chairheads & Bolt-Down Seat Posts



Reminiscent of old-time soda fountains, bolt-down seats allow efficient use of valuable floor space and make clean-up easy. Steel Powder Coated Column
Swivels included on all but the button seat
Chairheads & Seat Posts sold separately
1 Year Warranty





Legacy 6770



Button 6020CS



Country 6100CS



Northbrook 6430CS



Encore 6730CS




Latitude 5300PS



Seat Post 56701

STANDARD FINISHES Best selling colors are shown. Additional options may be available on pages 80-84.




Print reproduction may impact color representation. Samples may be available.

PRODUCTS

Chair Heads /

Legacy Bent Laminate	6770	17"w x 20.5"d x 15.75"h	15 lbs	2 pc/ctn	\$427	
Composite Button Seat	6020CS	14.5"w x 14.5"d x 2"h	7 lbs	2 pc/ctn	\$190	
Country w/ composite seat	6100CS	17.25w x 16.25"d x 13.25"h	18 lbs	4 pc/ctn	\$580	
Quest w/ composite seat	6710CS	16"w x 18"d x 13.25"h	18 lbs	2 pc/ctn	\$345	
Encore w/ composite seat	6730CS	16"w x 18"d x 13.25"h	19 lbs	2 pc/ctn	\$359	
Latitude w/upholstered seat	5300PS	17.5"w x 18"d x 16.75"h	15 lbs	2 pc/ctn	\$428	
Northbrook w/composite seat	6430CS	16"w x 18"d x 17.75"h	22 lbs	2 pc/ctn	\$402	
SeatPosts / Bolt-down / 3" column						
Dining height 18"	56601	3"w x 3"d x 18"h	11 lbs	1 pc/ctn	\$267	
Bar height 30"	56701	3"w x 3"d x 30"h	14 lbs	1 pc/ctn	\$334	




Dur-A-Edge® Table Top

Dur-A-Edge® Table Tops are constructed with a unique, injection molded edge designed to withstand heavy use better than any other table top on the market. With solid color throughout, Dur-A-Edge® Table Tops do not chip or peel.

Two edge styles available
5 Year Edge Warranty
1 Year Laminate Warranty






Bullnose - 1.5" radius corners



30 / Plymoldessentials.com

STANDARDFINISHESBestselling colors are shown. Additional options may be available on pages 80-84.



Print reproduction may impact color representation. Samples may be available.

PRODUCTS

Tops / Basessold separate.

	Bullnose Edge/	Thin Profile Edge/		
24" x 24"	24024DE	24024TPD	21 lbs	\$334
24" x 30"	24030DE	24030TPD	27 lbs	\$361
30" x 30"	30030DE	30030TPD	33 lbs	\$397
30" Round	30000DE	30000TPD	27 lbs	\$502
30" x 48"	30048DE	30048TPD	51 lbs	\$483
30" x 60"	30060DE	30060TPD	67 lbs	\$595
36" x 36"	36036DE	36036TPD	47 lbs	\$430
36" Round	36000DE	36000TPD	36 lbs	\$537
42" x 42"	42042DE	42042TPD	67 lbs	\$497
42" Round	42000DE	42000TPD	53 lbs	\$676
48" Round	48000DE	48000TPD	67 lbs	\$735
60" Round	60000DE	60000TPD	112 lbs	\$1,160

Vinyl Edge Table Top

Favored for its versatility, Vinyl Edge Tables can be found anywhere from the neighborhood pizzeriato the latest fast-growing chain restaurant. With a variety of edge and laminate choices, it's hard to imagine this long-time favorite not being ideal for your application.

1 Year Warranty





STANDARDFINISHESBestselling colors are shown. Additional options may be available on pages 80-84.



Print reproduction may impact color representation. Samples may be available.

PRODUCTS

Tops / Bases sold separate.

24" x 24"	24024VE	21 lbs	\$139
24" x 30"	24030VE	26 lbs	\$169
30" x 30"	30030VE	31 lbs	\$202
30" Round	30000VE	29 lbs	\$227
30" x 48"	30048VE	49 lbs	\$318
30" x 60"	30060VE	61 lbs	\$366
36" x 36"	36036VE	46 lbs	\$236
36" Round	36000VE	39 lbs	\$262
42" x 42"	42042VE	65 lbs	\$337
42" Round	42000VE	52 lbs	\$355
48" Round	48000VE	68 lbs	\$410
60" Round	60000VE	118 lbs	\$563

^{3&}quot; radius corners standard.



Self Edge Table Top

Get the look you want at a price you will love! SelfEdge Tables feature matching laminate on the top and edge. Whether you want a wood, metal or stone looking table; SelfEdge table tops are perfect for the job.


Same Laminate on Top and Edge

1 Year Warranty




STANDARD FINISHES Bestselling colors are shown. Additional options may be available on pages 80-84.

Laminates /



Print reproduction may impact color representation. Samples may be available.





PRODUCTS

Tops / Basessold separate.

24" x 24"	24024SE	25 lbs	\$139
24" x 30"	24030SE	29 lbs	\$169
30" x 30"	30030SE	36 lbs	\$202
30" Round	30000SE	29 lbs	\$227
30" x 48"	30048SE	50 lbs	\$318
30" x 60"	30060SE	60 lbs	\$366
36" x 36"	36036SE	43 lbs	\$236
36" Round	36000SE	40 lbs	\$262
42" x 42"	42042SE	67 lbs	\$337
42" Round	42000SE	53 lbs	\$355
48" Round	48000SE	73 lbs	\$410
60" Round	60000SE	95 lbs	\$563

^{3&}quot; radius corners standard.

Wood Edge Table Top

Wood Edge Table Tops create an economical option for a wood look table. Tough laminate adjoins a solid wood edge to create a smooth dining surface perfectly suited for your environment.

1" European Beechwood Perimeter
Flush Inlay Laminate
Bullnose Edge
1 Year Warranty





STANDARDFINISHESBestselling colors are shown. Additional options may be available on pages 80-84.



Print reproduction may impact color representation. Samples may be available.

PRODUCTS

Tops / Bases sold separate.

24" x 24"	24024WE	21 lbs	\$328
24" x 30"	24030WE	26 lbs	\$355
30" x 30"	30030WE	32 lbs	\$364
30" Round	30000WE	25 lbs	\$539
30" x 48"	30048WE	52 lbs	\$548
30" x 60"	30060WE	62 lbs	\$610
36" x 36"	36036WE	45 lbs	\$443
36" Round	36000WE	43 lbs	\$706
42" x 42"	42042WE	64 lbs	\$610
42" Round	42000WE	53 lbs	\$843
48" Round	48000WE	67 lbs	\$929
60" Round	60000WE	104 lbs	\$1,460

^{1&}quot;mitered corners standard.

Solid Beech Table Top

Premier kiln-dried Beech is the foundation of our solid wood table tops. With wide edge grain construction, the length of the grain is visible and yields a beautiful and durable table.

European Beechwood

1/4" Radius Corners and Eased Edges

1 Year Warranty

1.75" Thick

1.75" Wide Staves





STANDARD FINISHES

Stains / As a natural product with unique qualities, wood grain may impact final color.



Print reproduction may impact color representation. Samples may be available.

PRODUCTS

Tops / Basessold separate.

24" x 24"	24024WEB2	30 lbs	\$465
24" x 30"	24030WEB2	34 lbs	\$510
30" x 30"	30030WEB2	43 lbs	\$630
30" Round	30000WEB2	41 lbs	\$630
30" x 48"	30048WEB2	69 lbs	\$876
30" x 60"	30060WEB2	82 lbs	\$1,266
36" x 36"	36036WEB2	69 lbs	\$890
36" Round	36000WEB2	56 lbs	\$890
42" x 42"	42042WEB2	74 lbs	\$1,209
42" Round	42000WEB2	63 lbs	\$1,209
48" Round	48000WEB2	82 lbs	\$1,545
60" Round	60000WEB2	133 lbs	\$2,464

Warranty on wood table tops will be affected by moisture conditions and usage. Solid wood table tops must be stored and used in environments with relative humidity in the range of 35% to 50%. Exposure to relative humidity outside this range will cause the product to warp, check or crack, resulting in loss of warranty coverage.



Table Base

No more broken feet! Our stamped bases are stronger than standard cast iron. Consisting of just three pieces, our table base can be assembled in a snap.

Stamped Steel Base 5 Year Warranty on X-Series 1 Year Warranty on Other Bases Black Threaded Glides Standard











STANDARD FINISH

Metal /



Table Bases- X-Series Pedestal / All 3" columns except for 36"x36" base with 4" column

Table Size	Seats	Base Size	Dining 30"H	Weight	Price	Bar 42"H	Weight	Price
24" x 24"	2	22"x22"	7162230	20 lbs.	\$129	7162242	25 lbs.	\$171
24"x30"	2	22"x22"	7162230	20 lbs.	\$129	7162242	25 lbs.	\$171
30" x 30"	2 - 4	22"x22"	7162230	20 lbs.	\$129	7162242	25 lbs.	\$171
30" x 48"	4	30"x30"	7162430	25 lbs.	\$164	7162442	29 lbs.	\$204
30" x 60"	6	22" End	7162130 (2)	16 lbs. (ea)	\$112 (ea)	7162142 (2)	19 lbs. (ea)	\$154 (ea)
36" x 36"	4	30"x30"	7162430	25 lbs.	\$164	7162442	29 lbs.	\$204
42" x 42"	4	36"x36"	7162530	34 lbs.	\$244	7162542	38 lbs.	\$289
30" Round	2 - 3	22"x22"	7162230	20 lbs.	\$129	7162242	25 lbs.	\$171
36" Round	4	30"x30"	7162430	25 lbs.	\$164	7162442	29 lbs.	\$204
42" Round	4 - 5	30"x30"	7162430	25 lbs.	\$164	7162442	29 lbs.	\$204
48" Round	5 - 6	36"x36"	7162530	34 lbs.	\$244	7162542	38 lbs.	\$289
60" Round	7 - 8	22" End	7162130 (3)	16 lbs. (ea)	\$112 (ea)			

Table Bases- Round / All 3" columns except for 30" base with 4" column

Table Size	Seats	Base Size	Dining 30"H	Weight	Price	Bar 42"H	Weight	Price
24" x 24"	2	18"	7162630	37 lbs.	\$219	7162642	34 lbs.	\$260
24"x30"	2	18"	7162630	37 lbs.	\$219	7162642	34 lbs.	\$260
30" x 30"	2 - 4	18"	7162630	37 lbs.	\$219	7162642	34 lbs.	\$260
30" x 48"	4	30"	7162830	76 lbs.	\$498	7162842	80 lbs.	\$557
30" x 60"	6	18"	7162630 (2)	37 lbs. (ea)	\$219 (ea)	7162642 (2)	34 lbs. (ea)	\$260 (ea)
36" x 36"	4	22"	7162730	45 lbs.	\$270	7162742	44 lbs.	\$314
42" x 42"	4	30"	7162830	76 lbs.	\$498	7162842	80 lbs.	\$557
30" Round	2 - 3	22"	7162730	45 lbs.	\$270	7162742	44 lbs.	\$314
36" Round	4	22"	7162730	45 lbs.	\$270	7162742	44 lbs.	\$314
42" Round	4 - 5	22"	7162730	45 lbs.	\$270	7162742	44 lbs.	\$314
48" Round	5 - 6	30"	7162830	76 lbs.	\$498	7162842	80 lbs.	\$557
60" Round	7 - 8							

Bolt-down Table Post /

Bolt-down Table Post	17lbs	30" Height	70609	\$253	42" Height	20 lbs	70610	\$308
Table Supports /				I				
20" Wall Cantilever (for use v	vith tables u	p to 30" long)		8 lbs		72120	\$171	
28" Wall Cantilever (for use v	vith tables u	p to 48" long)		9 lbs		72128	\$227	

Accessories /

Table Shox Set of 4 Footring (use with 3" columns)



1 lb	734	\$29
7 lb	71611	\$119

Powered Dining Counter

Charge It! Provide the convenience of device charging for your customers, it's as easy as plugging a cord into a wall outlet. Power receptacles are UL listed.


Powder Coated Steel Frame
Thin Profile Dur-A-Edge® Top
1 Year Top & Receptacle Warranty
5 Year Dur-A-Edge & Frame Warranty
Power Cords are 72" Long







STANDARDFINISHESBestselling colors are shown. Additional options may be available on pages 80-84.



Print reproduction may impact color representation. Samples may be available.

Powered Dining Counter / 4' tables have 1 receptacle. 6'& 8' have 2 receptacles. Single 15 amp cord plugs into wall outlet. Receptacle includes 2 outlets 2 USBduplexes. Undercounter steel enclosure hides power cords. 16" High black laminate privacy panel. 1.5" Powder coated square tube frame. Storm Gray standard receptacle color.

PRODUCTS					
4' Dining Height ADA	1904830	48"w x 19"d x 30"h	41 lbs	1/ctn	\$2,213
4' Bar Height	1904842	48"w x 19"d x 42"h	41 lbs	1/ctn	\$2,361
6' Bar Height	1907242	72"w x 19"d x 42"h	64 lbs	1/ctn	\$3,099
8' Bar Height	1909642	96"w x 19"d x 42"h	85 lbs	1/ctn	\$3,639

Power cords on 6'& 8' counters are interconnected with one 72" power cord to plug into a 3 prong wall outlet Some assembly required.

1904830 has no stretcher bar to accommodate wheelchair access.



Communal Tables

A perfect spot to gather, work, visit, eat, or recharge. The optional power package includes USBand outlets for convenient device recharging. The Communal Tables are at home in foodservice, education, and workplace settings.

Powder Coated Steel Frame
1 Year Top & Receptacle Warranty
5 Year Dur-A-Edge & Frame Warranty
Power Cords are 72" Long











STANDARD FINISHUS Bestselling colors are shown. Additional options may be available on pages 80-84.

Stains / As a natural product with unique qualities, wood grain may impact final color. Natural Pearwood Fawn Rosewood Truffle Black Dur-A-Edge® Colors / Colors are UV stabilized Hunter Atlantis Dove Grey Concrete Green Spectrum Burgundy Red Black Sienna Metal Paint / Silver Onyx Metallic Red

PRODUCTS

	_
Lara	Raca
IICIU	Base /

Thin Profile Dur-A-Edge®	Table Tops /			Solid Beech Wide Edge G	rain Table Tops /		
"H" Base 30" x 72" Dining	30072TPDH30	262 lbs	\$1,782	"H" Base 30" x 72" Dining	30072SWH30	292 lbs	\$3,612
"H" Base 30" x 72" Bar	30072TPDH42	296 lbs	\$1,972	"H" Base 30" x 72" Bar	30072SWH42	326 lbs	\$3,786
"H" Base 30" x 96" Dining	30096TPDH30	355 lbs	\$1,917	"H" Base 30" x 96" Dining	30096SWH30	400 lbs	\$4,187
"H" Base 30" x 96" Bar	30096TPDH42	395 lbs	\$2,147	"H" Base 30" x 96" Bar	30096SWH42	440 lbs	\$4,400
Atlas Base / Thin Profile Dur-A-Edge® Table Tops / Solid Beech Wide Edge Grain Table Tops /							
Thin Profile Dur-A-Edge®	Table Tops /			Solid Beech Wide Edge G	rain Table Tops /		
Thin Profile Dur-A-Edge® "A"Base 30" x 72" Dining	Table Tops / 30072TPDA30	262 lbs	\$1,961	Solid Beech Wide Edge G "A" Base 30" x 72" Dining	rain Table Tops /	292 lbs	\$3,776
ŭ	•	262 lbs 296 lbs	\$1,961 \$2.149	Ŭ	·	292 lbs 326 lbs	\$3,776 \$3,951
"A"Base 30" x 72" Dining	30072TPDA30		. ,	"A" Base 30" x 72" Dining	30072SWA30		. ,
"A"Base 30" x 72" Dining "A"Base 30" x 72" Bar	30072TPDA30 30072TPDA42	296 lbs	\$2.149	"A" Base 30" x 72" Dining "A" Base 30" x 72" Bar	30072SWA30 30072SWA42	326 lbs	\$3,951

Optional Power Package /

\$1,208

Two receptacles each with two outlets & two USBduplexes Black standard receptacle color Steel powder coated cord management chase Power cords are interconnected with one 72" power cord to plug into a 3 prong wall outlet

Ships Crated - Assembly Required



Mesa & Vista Booths



Brighten up your space with the clean lines and open base of this contemporary metal frame booth. With an oversized seat and padded back this booth is made for sitting.

Finished Outside Back
Onyx Black Metal Frame
1 Year Warranty
Teardrop Glides Included
Must Be Anchored To Floor












Vista Single



Vista Double

STANDARD FINISHES Bestselling colors are shown. Additional options may be available on pages 80-84.



Print reproduction may impact color representation. Samples may be available.

PRODUCTS

Mesa Single Booths / Seat Depth 18", Overall Depth 24"			Mesa Double Booths	/ SeatDepth	18", Overall Dep	th 45"	
36"h x 48"w	122 lbs	ME3648S	\$1,470	36"h x 48"w	171 lbs	ME3648D	\$2,383
36"h x 60"w	153 lbs	ME3660S	\$1,756	36"h x 60"w	214 lbs	ME3660D	\$2,681
Vista Single Booths	/ Seat Depth 1	8.5", Overall Dep	oth 24"	Vista Double Booths	/ SeatDepth	18.5", Overall De	pth 45"
36"h x 48"w	120 lbs	VI3648S	\$1,470	36"h x 48"w	167 lbs	VI3648D	\$2,383
36"h x 60"w	150 lbs	VI3660S	\$1,756	36"h x 60"w	209 lbs	VI3660D	\$2,681
Coordinating Bench	Coordinating Bench / Seat Depth 21.75", Seat Height 18.75"				:kage /	\$491/red	eptacle
48" Long	90 lbs	VI1948B	¢4 020	Can be mounted on center front or side Color: black receptacle and gray plate Includes outlet and dual USBduplex 6' cord with wall plug Some assembly required			
60" Long 72" Long	115 lbs 140 lbs	VI1940B VI1960B VI1972B	\$1,038 \$1,176 \$1,322	Includes outlet and of 6' cord with wall plu	dual USBduple g		

Horizon Booth

Made in USA

The cousin of our Vistabooth, the Horizon features a comfortable laminate bench that is durable and a breeze to clean.


Finished Back Cushion
Onyx Black Metal Frame
1 Year Warranty
Teardrop Glides Included
Must Be Anchored To Floor







STANDARD FINISHUS Bestselling colors are shown. Additional options may be available on pages 80-84.



Print reproduction may impact color representation. Samples may be available.

PRODUCTS

Horizon Single Booths / Seatdepth is 18". Booth overall depth is 23.75".

36"h x 47"w 90 lbs HR3647S \$1,470 36"h x 59"w 113 lbs HR3659S \$1,756


Horizon Double Booths / Seatdepth is 18". Booth overall depth is 44.5".

36"h x 47"w 133 lbs HR3647D \$2,383 36"h x 59"w 167 lbs HR3659D \$2,681





Vinyl Edge ADA Unit



Contour Booth Units



It's in our name. Moldable forms gave birth to our brand and a product line that continues to be a staple quick-service restaurants worldwide. When durability and functionality matter most, look no further than the Contour Booth.

Table Top Edge Options
Finished Back
Benches, Table & Frame Included
Wall frames are adjustable
Pinch Bumpers Not Included
5 Year Frame, Bench & Dur-A-Edge® Warranty
1 Year Table Warranty
Frames Require Floor Fastening

STANDARD FINISHES Bestselling colors are shown. Additional options may be available on pages 80-84.



Print reproduction may impact color representation. Samples may be available.

Adjustable teardrop glides included.

Frames must be anchored to the floor to prevent personal injury.

PRODUCTS

Contour Booth Unit w/Dur-A-E	Edge® Table Top / Contour seat	is laminate with a sealededge.		
Bullnose edge profile Dur-A-Ed	lge® Table Top.			
23" Wall Unit	CBWL023DE	23"w x 63"d x 36"h	130 lbs	\$1,238
42" Wall Unit	CBWL042DE	42"w x 63"d x 36"h	180 lbs	\$1,491
42" Wall ADA Unit	CBWL042DEADA	42"w x 49.5"d x 36"h	146 lbs	\$1,531
42" Island Unit	CBIS042DE	42"w x 63"d x 36"h	172 lbs	\$1,667
42" Island ADA Unit	CBIS042DEADA	42"w x 49.5"d x 36"h	132 lbs	\$1,559
47" Wall Unit	CBWL047DE	47"w x 63"d x 36"h	194 lbs	\$1,592
47" Wall ADA Unit	CBWL047DEADA	47"w x 49.5"d x 36"h	156 lbs	\$1,595
47" Island Unit	CBIS047DE	47"w x 63"d x 36"h	186 lbs	\$1,768
47" Island ADA Unit	CBIS047DEADA	47"w x 49.5"d x 36"h	140 lbs	\$1,623
59" Wall Unit	CBWL059DE	59"w x 63"d x 36"h	237 lbs	\$1,911
59" Wall ADA Unit	CBWL059DEADA	59"w x 49.5"d x 36"h	184 lbs	\$1,854

STANDARD FINISHES Bestselling colors are shown. Additional options may be available on pages 80-84.



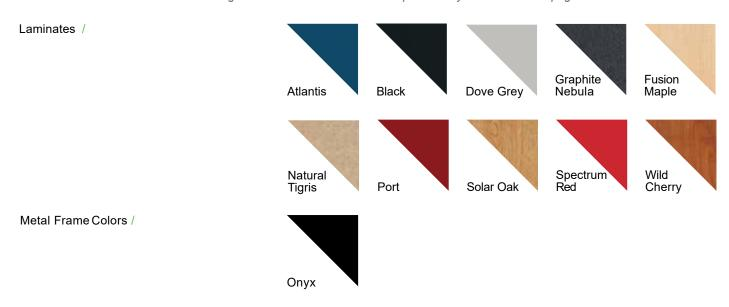
Print reproduction may impact color representation. Samples may be available.

PRODUCTS Customer is responsible for compliance to federal, state and local ADA requirements.

Contour Booth Unit w/Thin Profile Dur-A-Edge® Table Top / Contour seat is laminate with a sealededge

Contour Booth Unit w/Thin Pr	ofile Dur-A-Edge® Table Top / C	ontour seat is laminate with a sea	alededge.	4
23" Wall Unit	CBWL023TPD	23"w x 63"d x 36"h	125 lbs	\$1,238
42" Wall Unit	CBWL042TPD	42"w x 63"d x 36"h	177 lbs	\$1,491
42" Wall ADA Unit	CBWL042TPDADA	42"w x 49.5"d x 36"h	145 lbs	\$1,531
42" Island Unit	CBIS042TPD	42"w x 63"d x 36"h	169 lbs	\$1,667
42" Island ADA Unit	CBIS042TPDADA	42"w x 49.5"d x 36"h	131 lbs	\$1,559
47" Wall Unit	CBWL047TPD	47"w x 63"d x 36"h	193 lbs	\$1,592
47" Wall ADA Unit	CBWL047TPDADA	47"w x 49.5"d x 36"h	156 lbs	\$1,595
47" Island Unit	CBIS047TPD	47"w x 63"d x 36"h	184 lbs	\$1,768
47" Island ADA Unit	CBIS047TPDADA	47"w x 49.5"d x 36"h	142 lbs	\$1,623
59" Wall Unit	CBWL059TPD	59"w x 63"d x 36"h	236 lbs	\$1,911
59" Wall ADA Unit	CBWL059TPDADA	59"w x 49.5"d x 36"h	189 lbs	\$1,854

STANDARD FINISHUS Bestselling colors are shown. Additional options may be available on pages 80-84.



Print reproduction may impact color representation. Samples may be available.

PRODUCTS Customer is responsible for compliance to federal, state and local ADA requirements.

Contour Booth Unit w/Vinyl Edge Table Top / Contour seat is laminate with a sealed edge.

23" Wall Unit	CBWL023VE	23"w x 63"d x 36"h	130 lbs	\$1,043
42" Wall Unit	CBWL042VE	42"w x 63"d x 36"h	179 lbs	\$1,320
42" Wall ADA Unit	CBWL042VEADA	42"w x 49.5"d x 36"h	144 lbs	\$1,356
42" Island Unit	CBIS042VE	42"w x 63"d x 36"h	171 lbs	\$1,496
42" Island ADA Unit	CBIS042VEADA	42"w x 49.5"d x 36"h	130 lbs	\$1,384
47" Wall Unit	CBWL047VE	47"w x 63"d x 36"h	192 lbs	\$1,396
47" Wall ADA Unit	CBWL047VEADA	47"w x 49.5"d x 36"h	155 lbs	\$1,428
47" Island Unit	CBIS047VE	47"w x 63"d x 36"h	184 lbs	\$1,572
47" Island ADA Unit	CBIS047VEADA	47"w x 49.5"d x 36"h	140 lbs	\$1,456
59" Wall Unit	CBWL059VE	59"w x 63"d x 36"h	236 lbs	\$1,713
59" Wall ADA Unit	CBWL059VEADA	59"w x 49.5"d x 36"h	185 lbs	\$1,661

Contour Freestanding Bench

Sometimes you need just a bench.


Our Contour Benches are durable and functional.

Front & Back Laminates Match
Seat & Frame Included
5 Year Warranty





STANDARD FINISHES Best selling colors are shown. Additional options may be available on pages 80-84.



Print reproduction may impact color representation. Samples may be available.

Adjustable teardrop glides included

Frames must be anchored to floor to prevent personal injury.

PRODUCTS

Contour Freestanding Bench Unit / Frame & seatonly.

42" Wide	CBFR042	42"w x 20.5"d x 36"h	56 lbs	\$656
47" Wide	CBFR047	47"w x 20.5"d x 36"h	61 lbs	\$684
59" Wide	CBFR059	59"w x 20.5"d x 36"h	71 lbs	\$797

Color Court® Booths

Color Court is laminate seating turned up a notch. Its end panels are constructed with our robust Dur-A-Edge® finish to minimize wear and maximize style. We've made ordering easy by bundling the correct bench, frame and table top together.

Benches, Table & Frame Included
Laminated Back Panel
Wall Frames are adjustable
5 Year Bench, Frame and Dur-A-Edge® Warranty
Steel Powder Coated Frame
Table Tops End Panelswith Dur-A-Edge®
Frames Require Floor Fastening












STANDARDFINISHESBestselling colors are shown. Additional options may be available on pages 80-84.



Print reproduction may impact color representation. Samples may be available.

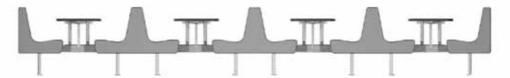
Adjustable teardrop glides included.

Frames must be anchored to the floor to prevent personal injury.



Color Court Multi-Booth System

The ColorCourt Multi-Booth System is a combination of single and double booths along with wall frames and table tops that together make up a row of booths. We refer to the below illustration as a row or run with four openings.

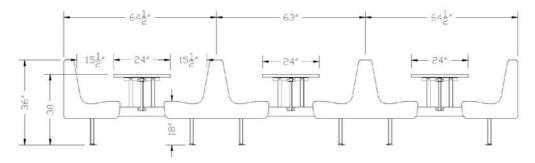


Let Us Do the Math

We can determine the right number of tables, frames, single and double booths for you, just submit a quote request to dealersales@plymold.com or call Customer Support at 1.800.PLYMOLD.

Required information for quotes:

- Number of rows (refer to the below dimensions for space requirements)
- Number of openings per row
- Wall or Island Frames (?)
- · Laminate Selections-table top, bench, end panel, front bench rail, top bench rail
- Dur-A-Edge color for table top and end panel



ADA units are available at the end of a run or as a stand-alone unit.

Customer is responsible for compliance to federal, state and local ADA requirements.

PRODUCTS

Color Court Wall Units with Dur-A-Edge® Tables / Wall units are placed againstwall and customers enter from one side

Stand Alone Unit - Includes 2 Single Benches, 24" Dur-A-Edge® Table Top & Adj. Wall Frame


CC4WL042DE 42" "Unit 4" with DAE table w/ wall frame 42"w x 66"d x 36"h 262 \$3,497 CC4WL047DE 47" "Unit 4" with DAE table w/ wall frame 47"w x 66"d x 36"h 281 \$3,670 CC4WL059DE 59" "Unit 4" with DAE table w/ wall frame 59"w x 66"d x 36"h 342 \$4,043 Stand Alone ADA Unit-Includes 1 Single Bench, 30" Dur-A-Edge® Table Top & ADA Wall Frame CC4WL042DEADA 42" Unit 4 ADA with DAE table / wall frame 42"w x 51"d x 36"h 187 \$2,534 CC4WL047DEADA 47" Unit 4 ADA with DAE table / wall frame 47"w x 51"d x 36"h 197 \$2,634 CC4WL059DEADA 59" Unit 4 ADA with DAE table / wall frame 59"w x 51"d x 36"h 236 \$2,920 CC4WL059DEADA 59" Unit 4 ADA with DAE table / wall frame 59"w x 51"d x 36"h 236 \$2,920 CC6WL059DEADA 42" Freestanding Bench Unit / Frame & seatonly Part # Description 42"d x 23.75"d x 36"h 97 \$1,659 CCFR042 42" Freestanding bench 42"d x 23.75"d x 36"h 103 \$1,723 CCFR047 47" Freestanding bench 47"d x 23.75"d x 36"h 103 \$1,723 CCFR047 47" Freestanding bench 47"d x 23.75"d x 36"h 103					
CC4WL047DE 47" "Unit 4" with DAE table w/ wall frame 47"w x 66"d x 36"h 281 \$3,670 CC4WL059DE 59" "Unit 4" with DAE table w/ wall frame 59"w x 66"d x 36"h 342 \$4,043 Stand Alone ADA Unit-Includes 1 Single Bench, 30" Dur-A-Edge® Table Top & ADA Wall Frame CC4WL042DEADA 42" Unit 4 ADA with DAE table / wall frame 42"w x 51"dx 36"h 187 \$2,534 CC4WL047DEADA 47" Unit 4 ADA with DAE table / wall frame 47"w x 51"dx 36"h 197 \$2,634 CC4WL059DEADA 59" Unit 4 ADA with DAE table / wall frame 59"w x 51"dx 36"h 236 \$2,920 Color Court Freestanding Bench Unit / Frame & seatonly Part # Description CCFR042 42" Freestanding bench 42"d x 23.75"d x 36"h 97 \$1,659 CCFR047 47" Freestanding bench 47"d x 23.75"d x 36"h 103 \$1,723	CC4WL023DE	23" "Unit 4" with DAE table w/ wall frame	23"w x 66"d x 36"h	178	\$3,074
CC4WL059DE 59" "Unit 4" with DAE table w/ wall frame 59"w x 66"d x 36"h 342 \$4,043 Stand Alone ADA Unit-Includes 1 Single Bench, 30" Dur-A-Edge® Table Top & ADA Wall Frame CC4WL042DEADA 42" Unit 4 ADA with DAE table / wall frame 42"w x 51"dx 36"h 187 \$2,534 CC4WL047DEADA 47" Unit 4 ADA with DAE table / wall frame 47"w x 51"d x 36"h 197 \$2,634 CC4WL059DEADA 59" Unit 4 ADA with DAE table / wall frame 59"w x 51"d x 36"h 236 \$2,920 Color Court Freestanding Bench Unit / Frame & seatonly Part # Description CCFR042 42" Freestanding bench 42"d x 23.75"d x 36"h 97 \$1,659 CCFR047 47" Freestanding bench 47"d x 23.75"d x 36"h 103 \$1,723	CC4WL042DE	42" "Unit 4" with DAE table w/ wall frame	42"w x 66"d x 36"h	262	\$3,497
Stand Alone ADA Unit-Includes 1 Single Bench, 30" Dur-A-Edge® Table Top & ADA Wall Frame CC4WL042DEADA 42" Unit 4 ADA with DAE table / wall frame 42"w x 51"d x 36"h 187 \$2,534 CC4WL047DEADA 47" Unit 4 ADA with DAE table / wall frame 47"w x 51"d x 36"h 197 \$2,634 CC4WL059DEADA 59" Unit 4 ADA with DAE table / wall frame 59"w x 51"d x 36"h 236 \$2,920 Color Court Freestanding Bench Unit / Frame & seatonly Part # Description CCFR042 42" Freestanding bench 42"d x 23.75"d x 36"h 97 \$1,659 CCFR047 47" Freestanding bench 47"d x 23.75"d x 36"h 103 \$1,723	CC4WL047DE	47" "Unit 4" with DAE table w/ wall frame	47"w x 66"d x 36"h	281	\$3,670
CC4WL042DEADA 42" Unit 4 ADA with DAE table / wall frame 42"w x 51"d x 36"h 187 \$2,534 CC4WL047DEADA 47" Unit 4 ADA with DAE table / wall frame 47"w x 51"d x 36"h 197 \$2,634 CC4WL059DEADA 59" Unit 4 ADA with DAE table / wall frame 59"w x 51"d x 36"h 236 \$2,920 Color Court Freestanding Bench Unit / Frame & seatonly Part # Description CCFR042 42" Freestanding bench 42"d x 23.75"d x 36"h 97 \$1,659 CCFR047 47" Freestanding bench 47"d x 23.75"d x 36"h 103 \$1,723	CC4WL059DE	59" "Unit 4" with DAE table w/ wall frame	59"w x 66"d x 36"h	342	\$4,043
CC4WL042DEADA 42" Unit 4 ADA with DAE table / wall frame 42"w x 51"d x 36"h 187 \$2,534 CC4WL047DEADA 47" Unit 4 ADA with DAE table / wall frame 47"w x 51"d x 36"h 197 \$2,634 CC4WL059DEADA 59" Unit 4 ADA with DAE table / wall frame 59"w x 51"d x 36"h 236 \$2,920 Color Court Freestanding Bench Unit / Frame & seatonly Part # Description CCFR042 42" Freestanding bench 42"d x 23.75"d x 36"h 97 \$1,659 CCFR047 47" Freestanding bench 47"d x 23.75"d x 36"h 103 \$1,723					
CC4WL047DEADA 47" Unit 4 ADA with DAE table / wall frame 47"w x 51"d x 36"h 197 \$2,634 CC4WL059DEADA 59" Unit 4 ADA with DAE table / wall frame 59"w x 51"d x 36"h 236 \$2,920 Color Court Freestanding Bench Unit / Frame & seatonly Part # Description CCFR042 42" Freestanding bench 42"d x 23.75"d x 36"h 97 \$1,659 CCFR047 47" Freestanding bench 47"d x 23.75"d x 36"h 103 \$1,723	Stand Alone ADA Uni	it-Includes 1 Single Bench, 30" Dur-A-Edge® Ta	able Top & ADA Wall Frame		
CC4WL059DEADA 59" Unit 4 ADA with DAE table / wall frame 59"w x 51"d x 36"h 236 \$2,920 Color Court Freestanding Bench Unit / Frame & seatonly Part # Description CCFR042 42" Freestanding bench 42"d x 23.75"d x 36"h 97 \$1,659 CCFR047 47" Freestanding bench 47"d x 23.75"d x 36"h 103 \$1,723	CC4WL042DEADA	42" Unit 4 ADA with DAE table / wall frame	42"w x 51"dx 36"h	187	\$2,534
Color Court Freestanding Bench Unit / Frame & seatonly Part # Description CCFR042 42" Freestanding bench 42"d x 23.75"d x 36"h 97 \$1,659 CCFR047 47" Freestanding bench 47"d x 23.75"d x 36"h 103 \$1,723	CC4WL047DEADA	47" Unit 4 ADA with DAE table / wall frame	47"w x 51"d x 36"h	197	\$2,634
Part # Description CCFR042 42" Freestanding bench 42"d x 23.75"d x 36"h 97 \$1,659 CCFR047 47" Freestanding bench 47"d x 23.75"d x 36"h 103 \$1,723	CC4WL059DEADA	59" Unit 4 ADA with DAE table / wall frame	59"w x 51"dx 36"h	236	\$2,920
Part # Description CCFR042 42" Freestanding bench 42"d x 23.75"d x 36"h 97 \$1,659 CCFR047 47" Freestanding bench 47"d x 23.75"d x 36"h 103 \$1,723					
CCFR042 42" Freestanding bench 42"d x 23.75"d x 36"h 97 \$1,659 CCFR047 47" Freestanding bench 47"d x 23.75"d x 36"h 103 \$1,723	Color Court Freestar	ndingBench Unit / Frame & seatonly			
CCFR047 47" Freestanding bench 47"d x 23.75"d x 36"h 103 \$1,723	Part #	Description			
· ·	CCFR042	42" Freestanding bench	42"d x 23.75"d x 36"h	97	\$1,659
CCFR059 59" Freestanding bench 59"d x 23.75"d x 36"h 123 \$1,863	CCFR047	47" Freestanding bench	47"d x 23.75"d x 36"h	103	\$1,723
	CCFR059	59" Freestanding bench	59"d x 23.75"d x 36"h	123	\$1,863

Bench Unit

It's like an indoor picnic. Perfect for breakrooms and cafeterias, the Bench Unit accommodates large groups with ease and the fixed layout maximizes your floor space.

12" Wide Vinyl Edge Benches
30" Vinyl Edge Tables
Benches, Frame & Table Top Included
Frames Require Floor Fastening
5 Year Frame Warranty
1 Year Bench & Table Warranty










STANDARD FINISHUS Bestselling colors are shown. Additional options may be available on pages 80-84.



Print reproduction may impact color representation. Samples may be available.

Adjustable teardrop glides included.

Frames must be anchored to the floor to prevent personal injury.

PRODUCTS

Island Bench Unit / Bench & Table Top are finished with Vinyl Edge.

48" Unit (2 Benches)	INBE048VE	48"w x 53"d x 30"h	149 lbs	\$1,495
96" Unit (4 Benches)	INBE096VE	96"w x 53"d x 30"h	292 lbs.	\$2,872
Industrial Bench Unit / Bench	& Table Top are finished with Viny	d Edge.		
48" Unit	IDBE048VE	48"w x 57"d x 30"h	239 lbs	\$2,019
72" Unit	IDBE072VE	72"w x 57"d x 30"h	278 lbs	\$2,462
96" Unit	IDBE096VE	96"w x 57"d x 30"h	330 lbs.	\$2,812

Cebra Cluster Unit

Tidiness meets self-serve. With swivel chairheads and fastened-in-place frames; cleanup is faster and spaces bounce back in a snap. Perfect for settings where long rows of tables and chairs are needed, the Cebra model comes in both wall and island style arrangements.

Table Top Edge Option
Seat Style Option
Seats, Table & Frame Included
Adjustable Teardrop Glides Included
Frames Require Floor Fastening
5 Year Frame & Dur-A-Edge® Warranty
1 Year Table and Chairhead Warranty

















Button 6020CS

Country 6100CS

Quest 6710CS

Encore 6730CS

Latitude 5300PS



Island Unit (4 Quest Seat Shown)



Wall Unit (4 Quest Seat Shown)



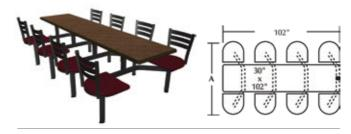
ADA Island Unit (4 Quest Seat Shown)



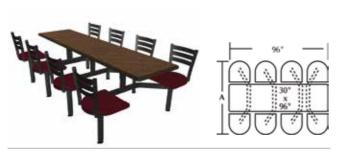
Wall Unit (6 Quest Seat Shown)



Island Unit (6 Quest Seat Shown)



Wall Unit (8 Quest Seat Shown)



Island Unit (8 Quest Seat Shown)

PRODUCTS



Country Seat Style

Personal Space: 20.25" Overall Depth: 72.25"



Button Seat Style

Overall Depth: 63.75"

Cebra Cluster w/Bullnose Dur-A-Edge® Table Top Unit / Choose the seat style desired to create this unit. (Chairheaddimensions on p. 28)

4 Seat Wall Unit	Country	CEWL004DECO	47"w x 72.5"d x 36"h	189 lbs.	\$3,744	Button	CEWL004DEBU
4 Seat Island Unit	Country	CEIS004DECO	44"w x 72.5"dx 36"h	180 lbs.	\$3,634	Button	CEIS004DEBU
4 Seat ADA Unit	Country	CEIS004DECOADA	80"w x 72.5"dx 36"h	244 lbs.	\$4,812	Button	CEIS004DEBUADA
6 Seat Wall Unit	Country	CEWL006DECO	76"w x 72.5"d x 36"h	305 lbs.	\$5,689	Button	CEWL006DEBU
6 Seat Island Unit	Country	CEIS006DECO	72"w x 72.5"d x 36"h	285 lbs.	\$5,460	Button	CEIS006DEBU
8 Seat Wall Unit	Country	CEWL008DECO	102"w x 72.5"d x 36"h	387 lbs.	\$7,675	Button	CEWL008DEBU
8 Seat Island Unit	Country	CEIS008DECO	96"w x 72.5"dx 36"h	387 lbs.	\$7,303	Button	CEIS008DEBU

Cebra Cluster w/Thin Dur-A-Edge® Table Top Unit / Choose the seat style desired to create this unit. (Chairhead dimensions on p. 28)

4 Seat Wall Unit	Country	CEWL004TPDCO	47"w x 72.5"d x 36"h	189 lbs.	\$3,744	Button	CEWL004TPDBU
4 Seat Island Unit	Country	CEIS004TPDCO	44"w x 72.5"d x 36"h	180 lbs.	\$3,634	Button	CEIS004TPDBU
4 Seat ADA Unit	Country	CEIS004TPDCOADA	80"w x 72.5"dx 36"h	244 lbs.	\$4,812	Button	CEIS004TPDBUADA
6 Seat Wall Unit	Country	CEWL006TPDCO	76"w x 72.5"d x 36"h	305 lbs.	\$5,689	Button	CEWL006TPDBU
6 Seat Island Unit	Country	CEIS006TPDCO	72"w x 72.5"d x 36"h	285 lbs.	\$5,460	Button	CEIS006TPDBU
8 Seat Wall Unit	Country	CEWL008TPDCO	102"w x 72.5"d x 36"h	387 lbs.	\$7,675	Button	CEWL008TPDBU
8 Seat Island Unit	Country	CEIS008TPDCO	96"w x 72.5"dx 36"h	387 lbs.	\$7,303	Button	CEIS008TPDBU

Cebra Cluster w/ Vinyl Edge Table Top Unit / Choose the seat style desired to create this unit. (Chairheaddimensions on p. 28)

4 Seat Wall Unit	Country	CEWL004VECO	47"w x 72.5"d x 36"h	190 lbs.	\$3,607	Button	CEWL004VEBU
4 Seat Island Unit	Country	CEIS004VECO	44"w x 72.5"dx 36"h	178 lbs.	\$3,448	Button	CEIS004VEBU
4 Seat ADA Unit	Country	CEIS004VECOADA	80"w x 72.5"dx 36"h	247 lbs.	\$4,383	Button	CEIS004VEBUADA
6 Seat Wall Unit	Country	CEWL006VECO	76"w x 72.5"d x 36"h	305 lbs.	\$5,401	Button	CEWL006VEBU
6 Seat Island Unit	Country	CEIS006VECO	72"w x 72.5"d x 36"h	285 lbs.	\$5,174	Button	CEIS006VEBU
8 Seat Wall Unit	Country	CEWL008VECO	102"w x 72.5"d x 36"h	387 lbs.	\$7,190	Button	CEWL008VEBU
8 Seat Island Unit	Country	CEIS008VECO	96"w x 72.5"dx 36"h	391 lbs.	\$6,874	Button	CEIS008VEBU

 $\hbox{\it Customer is responsible for compliance to federal, state and local ADA requirements.}$



47"w x 63.75"d x 30"h	149 lbs.	\$2,214	Quest	CEWL004DEQU	47"w x 66.25"d x 36"h	189 lbs.	\$2,834
44"w x 63.75"d x 30"h	140 lbs.	\$2,074	Quest	CEIS004DEQU	44"w x 66.25"d x 36"h	180 lbs.	\$2,694
80"w x 63.75"dx 30"h	204 lbs.	\$3,252	Quest	CEIS004DEQUADA	80"w x 66.25"d x 36"h	244 lbs.	\$3,872
76"w x 63.75"d x 30"h	234 lbs.	\$3,349	Quest	CEWL006DEQU	76"w x 66.25"d x 36"h	305 lbs.	\$4,279
72"w x 63.75"d x 30"h	225 lbs.	\$3,120	Quest	CEIS006DEQU	72"w x 66.25"d x 36"h	285 lbs.	\$4,050
102"w x 63.75"d x 30"h	307 lbs	\$4,555	Quest	CEWL008DEQU	102"w x 66.25"d x 36"h	387 lbs.	\$5,795
96"w x 63.75"dx 30"h	289 lbs.	\$4,183	Quest	CEIS008DEQU	96"w x 66.25"d x 36"h	387 lbs.	\$5,423
47"w x 63.75"d x 30"h	149 lbs.	\$2,214	Quest	CEWL004TPDQU	47"w x 66.25"d x 36"h	189 lbs.	\$2,834
44"w x 63.75"dx 30"h	140 lbs.	\$2,074	Quest	CEIS004TPDQU	44"w x 66.25"d x 36"h	180 lbs.	\$2,694
80"w x 63.75"dx 30"h	204 lbs.	\$3,252	Quest	CEIS004TPDQUADA	80"w x 66.25"d x 36"h	244 lbs.	\$3,872
76"w x 63.75"d x 30"h	234 lbs.	\$3,349	Quest	CEWL006TPDQU	76"w x 66.25"d x 36"h	305 lbs.	\$4,279
72"w x 63.75"d x 30"h	225 lbs.	\$3,120	Quest	CEIS006TPDQU	72"w x 66.25"d x 36"h	285 lbs.	\$4,050
102"w x 63.75"d x 30"h	307 lbs	\$4,555	Quest	CEWL008TPDQU	102"w x 66.25"d x 36"h	387 lbs.	\$5,795
96"w x 63.75"dx 30"h	289 lbs.	\$4,183	Quest	CEIS008TPDQU	96"w x 66.25"d x 36"h	387 lbs.	\$5,423
47"w x 63.75"d x 30"h	150 lbs.	\$2,047	Quest	CEWL004VEQU	47"w x 66.25"d x 36"h	190 lbs.	\$2,667
44"w x 63.75"dx 30"h	138 lbs.	\$1,888	Quest	CEIS004VEQU	44"w x 66.25"d x 36"h	178 lbs.	\$2,508
80"w x 63.75"dx 30"h	207 lbs.	\$2,823	Quest	CEIS004VEQUADA	80"w x 66.25"d x 36"h	247 lbs.	\$3,443
76"w x 63.75"d x 30"h	234 lbs.	\$3,061	Quest	CEWL006VEQU	76"w x 66.25"d x 36"h	305 lbs.	\$3,991
72"w x 63.75"d x 30"h	225 lbs.	\$2,834	Quest	CEIS006VEQU	72"w x 66.25"d x 36"h	285 lbs.	\$3,764
102"w x 63.75"d x 30"h	307 lbs	\$4,070	Quest	CEWL008VEQU	102"w x 66.25"d x 36"h	387 lbs.	\$5,310
96"w x 63.75"dx 30"h	293 lbs.	\$3,754	Quest	CEIS008VEQU	96"w x 66.25"d x 36"h	390 lbs.	\$4,994

PRODUCTS



Legacy Seat Style

Personal Space: 19.6" Overall Depth: 70.25"



Latitude Seat Style

Personal Space: 18.75" Overall Depth: 68.5"

Cebra Cluster w/Bullnose Dur-A-Edge® Table Top Unit / Choose the seat style desired to create this unit. (Chairheaddimensions on p. 28)

4 Seat Wall Unit	Legacy	CEWL004DELE	47"w x 70.25"d	177	\$3,162	Latitude	CEWL004DELA
4 Seat Island Unit	Legacy	CEIS004DELE	44"w x 70.25"d	168	\$3,022	Latitude	CEIS004DELA
4 Seat ADA Unit	Legacy	CEIS004DELEADA	80"w x 70.25"d	232	\$4,200	Latitude	CEIS004DELAADA
6 Seat Wall Unit	Legacy	CEWL006DELE	76"w x 70.25"d	287	\$4,771	Latitude	CEWL006DELA
6 Seat Island Unit	Legacy	CEIS006DELE	72"w x 70.25"d	267	\$4,542	Latitude	CEIS006DELA
8 Seat Wall Unit	Legacy	CEWL008DELE	102"w x 70.25"d	363	\$6,451	Latitude	CEWL008DELA
8 Seat Island Unit	Legacy	CEIS008DELE	96"w x 70.25"d	363	\$6,079	Latitude	CEIS008DELA

Cebra Cluster w/Thin Dur-A-Edge® Table Top Unit / Choose the seat style desired to create this unit. (Chairhead dimensions on p. 28)

4 Seat Wall Unit	Legacy	CEWL004TPDLE	47"w x 70.25"d	177	\$3,162	Latitude	CEWL004TPDLA
4 Seat Island Unit	Legacy	CEIS004TPDLE	44"w x 70.25"d	168	\$3,022	Latitude	CEIS004TPDLA
4 Seat ADA Unit	Legacy	CEIS004TPDLEADA	80"w x 70.25"d	232	\$4,200	Latitude	CEIS004TPDLAADA
6 Seat Wall Unit	Legacy	CEWL006TPDLE	76"w x 70.25"d	287	\$4,771	Latitude	CEWL006TPDLA
6 Seat Island Unit	Legacy	CEIS006TPDLE	72"w x 70.25"d	267	\$4,542	Latitude	CEIS006TPDLA
8 Seat Wall Unit	Legacy	CEWL008TPDLE	102"w x 70.25"d	363	\$6,451	Latitude	CEWL008TPDLA
8 Seat Island Unit	Legacy	CEIS008TPDLE	96"w x 70.25"d	363	\$6,079	Latitude	CEIS008TPDLA

Cebra Cluster w/ Vinyl Edge Table Top Unit / Choose the seat style desired to create this unit. (Chairheaddimensions on p. 28)

4 Seat Wall Unit	Legacy	CEWL004VELE	47"w x 70.25"d	178	\$2,995	Latitude	CEWL004VELA
4 Seat Island Unit	Legacy	CEIS004VELE	44"w x 70.25"d	166	\$2,836	Latitude	CEIS004VELA
4 Seat ADA Unit	Legacy	CEIS004VELEADA	80"w x 70.25"d	230	\$3,771	Latitude	CEIS004VELAADA
6 Seat Wall Unit	Legacy	CEWL006VELE	76"w x 70.25"d	287	\$4,483	Latitude	CEWL006VELA
6 Seat Island Unit	Legacy	CEIS006VELE	72"w x 70.25"d	267	\$4,256	Latitude	CEIS006VELA
8 Seat Wall Unit	Legacy	CEWL008VELE	102"w x 70.25"d	363	\$5,966	Latitude	CEWL008VELA
8 Seat Island Unit	Legacy	CEIS008VELE	96"w x 70.25"d	366	\$5,650	Latitude	CEIS008VELA

Customer is responsible for compliance to federal, state and local ADA requirements.



Encore Seat Style

Personal Space: 17.25" Overall Depth:66.25"

47"w x 68.5"d	189	\$3,166	Encore	CEWL004DEEN	47"w x 66.25"d	193	\$2,890
44"w x 68.5"d	180	\$3,026	Encore	CEIS004DEEN	44"w x 66.25"d	184	\$2,750
80"w x 68.5"d	244	\$4,204	Encore	CEIS004DEENADA	80"w x 66.25"d	248	\$3,928
76"w x 68.5"d	305	\$4,777	Encore	CEWL006DEEN	76"w x 66.25"d	311	\$4,363
72"w x 68.5"d	285	\$4,548	Encore	CEIS006DEEN	72"w x 66.25"d	291	\$4,134
102"w x 68.5"d	387	\$6,459	Encore	CEWL008DEEN	102"w x 66.25"d	395	\$5,907
96"w x 68.5"d	387	\$6,087	Encore	CEIS008DEEN	96"w x 66.25"d	395	\$5,535
47"w x 68.5"d	189	\$3,166	Encore	CEWL004TPDEN	47"w x 66.25"d	193	\$2,890
44"w x 68.5"d	180	\$3,026	Encore	CEIS004TPDEN	44"w x 66.25"d	184	\$2,750
80"w x 68.5"d	244	\$4,204	Encore	CEIS004TPDENADA	80"w x 66.25"d	248	\$3,928
76"w x 68.5"d	305	\$4,777	Encore	CEWL006TPDEN	76"w x 66.25"d	311	\$4,363
72"w x 68.5"d	285	\$4,548	Encore	CEIS006TPDEN	72"w x 66.25"d	291	\$4,134
102"w x 68.5"d	387	\$6,459	Encore	CEWL008TPDEN	102"w x 66.25"d	395	\$5,907
96"w x 68.5"d	387	\$6,087	Encore	CEIS008TPDEN	96"w x 66.25"d	395	\$5,535
47"w x 68.5"d	190	\$2,999	Encore	CEWL004VEEN	47"w x 66.25"d	194	\$2,723
44"w x 68.5"d	178	\$2,840	Encore	CEIS004VEEN	44"w x 66.25"d	182	\$2,564
80"w x 68.5"d	247	\$3,775	Encore	CEIS004VEENADA	80"w x 66.25"d	251	\$3,499
76"w x 68.5"d	305	\$4,489	Encore	CEWL006VEEN	76"w x 66.25"d	311	\$4,075
72"w x 68.5"d	285	\$4,262	Encore	CEIS006VEEN	72"w x 66.25"d	291	\$3,848
102"w x 68.5"d	387	\$5,974	Encore	CEWL008VEEN	102"w x 66.25"d	395	\$5,422
96"w x 68.5"d	390	\$5,658	Encore	CEIS008VEEN	96"w x 66.25"d	398	\$5,106


Jupiter Cluster Unit

When looking for the convenience of cluster units, with a more traditional dining look, the Jupiter model fits the bill perfectly. The fixed frames with attached swivel chairheads makes the best use of premium floor space while allowing for easyclean up.

Table Top Edge Option
Seat Style Option
Seats, Table & Frame Included
Adjustable Teardrop Glides Included
Frames Require Floor Fastening
5 Year Frame & Dur-A-Edge® Warranty
1 Year Table and Chairhead Warranty







Legacy 6770



Button 6020CS



Country 6100CS



Quest 6710CS



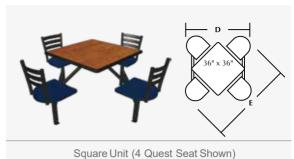
Encore 6730CS



Latitude 5300PS

Lavout Dimensions

<i>)</i> =										
	Country /	Quest /	Button /	Legacy/	Latitude /	Encore/				
Α	59"	53"	50.5"	59.25"	55.5"	53"				
В	44"	44"		44"	44"	44"				
С	96"	96"		96"	96"	96"				
D	61.25"	60"		61.25"	63"	60"				
Ε	77"	72.5"		71.25"	67.5"	70.75"				
F	98.75"	94.25"		95.25"	91.5"	92.5"				
G	47.5"	45.25"		47.63"	45.75"	44.5"				

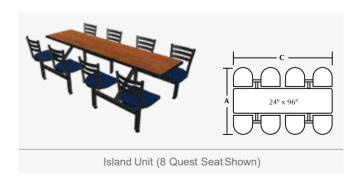












STANDARD FINISHES Finish options shown on pages 80-84.





Button Seat Style

Jupiter Cluster w/Bullnose Dur-A-Edge® Table Top Unit / Choose the seat style desired to create this unit. (Chairheaddimensions on p. 28)

2 Seat ADA Unit	Country	JUWL002DECOADA	47.5"w x 44"d	146 lbs.	\$2,586	Button	JUWL002DEBUADA
2 Seat Wall Unit	Country	JURE002DECO	23"w x 59"d	98 lbs.	\$2,179	Button	JURE002DEBU
4 Seat Round Unit	Country	JURD004DECO	61.25"w x 77"d	193 lbs.	\$3,836	Button	JURD004DEBU
4 Seat Island Unit	Country	JURE004DECO	44"w x 59"d	167 lbs.	\$3,420	Button	JURE004DEBU
4 Seat Square Unit	Country	JUSQ004DECO	61.25"w x 77"d	176 lbs.	\$3,610	Button	JUSQ004DEBU
6 Seat Round Unit	Country	JURD006DECO	98.75"w x 98.75"d	310 lbs.	\$6,319	Button	JURD006DEBU
8 Seat Island Unit	Country	JURE008DECO	96"w x 59"d	344 lbs.	\$6,760	Button	JURE008DEBU

Jupiter Cluster w/Thin Dur-A-Edge® Table Top Unit / Choose the seatstyle desired to create this unit. (Chairheaddimensions on p. 28)

2 Seat ADA Unit	Country	JUWL002TPDCOADA	47.5"w x 44"d	146 lbs.	\$2,586	Button	JUWL002TPDBUADA
2 Seat Wall Unit	Country	JURE002TPDCO	23"w x 59"d	98 lbs.	\$2,179	Button	JURE002TPDBU
4 Seat Round Unit	Country	JURD004TPDCO	61.25"w x 77"d	193 lbs.	\$3,836	Button	JURD004TPDBU
4 Seat Island Unit	Country	JURE004TPDCO	44"w x 59"d	167 lbs.	\$3,420	Button	JURE004TPDBU
4 Seat Square Unit	Country	JUSQ004TPDCO	61.25"w x 77"d	176 lbs.	\$3,610	Button	JUSQ004TPDBU
6 Seat Round Unit	Country	JURD006TPDCO	98.75"w x 98.75"d	310 lbs.	\$6,319	Button	JURD006TPDBU
8 Seat Island Unit	Country	JURE008TPDCO	96"w x 59"d	344 lbs.	\$6,760	Button	JURE008TPDBU

Jupiter Cluster w/Vinyl Edge Table Top Unit / Choose the seat style desired to create this unit. (Chairheaddimensions on p. 28)

2 Seat ADA Unit	Country	JUWL002VECOADA	47.5"w x 44"d	144 lbs.	\$2,400	Button JUWL002VEBUADA
2 Seat Wall Unit	Country	JURE002VECO	23"w x 59"d	48 lbs.	\$1,984	Button JURE002VEBU
4 Seat Round Unit	Country	JURD004VECO	61.25"w x 77"d	193 lbs.	\$3,507	Button JURD004VEBU
4 Seat Island Unit	Country	JURE004VECO	44"w x 59"d	167 lbs.	\$3,228	Button JURE004VEBU
4 Seat Square Unit	Country	JUSQ004VECO	61.25"w x 77"d	174 lbs.	\$3,416	Button JUSQ004VEBU
6 Seat Round Unit	Country	JURD006VECO	98.75"w x 98.75"d	316 lbs.	\$5,722	Button JURD006VEBU
8 Seat Island Unit	Country	JURE008VECO	96"w x 59"d	317 lbs.	\$6,431	Button JURE008VEBU

Customer is responsible for compliance to federal, state and local ADA requirements.



46.5"w x 44"d	126 lbs.	\$1,806	Quest	JUWL002DEQUADA	42.14"w x 44"d	146 lbs.	\$2,116
23"w x 50.5"d	78 lbs.	\$1,399	Quest	JURE002DEQU	23"w x 53"d	98 lbs.	\$1,709
60"w x 77"d	153 lbs.	\$2,276	Quest	JURD004DEQU	60"w x 72.5"d	193 lbs.	\$2,896
44"w x 50.5"d	127 lbs.	\$1,860	Quest	JURE004DEQU	44"w x 53"d	167 lbs.	\$2,480
60"w x 77"d	136 lbs.	\$2,050	Quest	JUSQ004DEQU	60"w x 72.5"d	176 lbs.	\$2,670
97.5"w x 97.5"d	250 lbs.	\$3,979	Quest	JURD006DEQU	94.25"w x 94.25"d	310 lbs.	\$4,909
96"w x 50.5"d	264 lbs.	\$3,640	Quest	JURE008DEQU	96"w x 53"d	344 lbs.	\$4,880
46.5"w x 44"d	126 lbs.	\$1,806	Quest	JUWL002TPDQUADA	42.14"w x 44"d	146 lbs.	\$2,116
23"w x 50.5"d	78 lbs.	\$1,399	Quest	JURE002TPDQU	23"w x 53"d	98 lbs.	\$1,709
60"w x 77"d	153 lbs.	\$2,276	Quest	JURD004TPDQU	60"w x 72.5"d	193 lbs.	\$2,896
44"w x 50.5"d	127 lbs.	\$1,860	Quest	JURE004TPDQU	44"w x 53"d	167 lbs.	\$2,480
60"w x 77"d	136 lbs.	\$2,050	Quest	JUSQ004TPDQU	60"w x 72.5"d	176 lbs.	\$2,670
97.5"w x 97.5"d	250 lbs.	\$3,979	Quest	JURD006TPDQU	94.25"w x 94.25"d	310 lbs.	\$4,909
96"w x 50.5"d	264 lbs.	\$3,640	Quest	JURE008TPDQU	96"w x 53"d	344 lbs.	\$4,880
46.5"w x 44"d	124 lbs.	\$1,620	Quest	JUWL002VEQUADA	42.14"w x 44"d	144 lbs.	\$1,930
23"w x 50.5"d	78 lbs.	\$1,204	Quest	JURE002VEQU	23"w x 53"d	98 lbs.	\$1,514
60"w x 74.75"d	153 lbs.	\$1,947	Quest	JURD004VEQU	60"w x 72.5"d	193 lbs.	\$2,567
44"w x 56.75"d	127 lbs.	\$1,668	Quest	JURE004VEQU	44"w x 53"d	167 lbs.	\$2,288
60"w x 74.75"d	134 lbs.	\$1,856	Quest	JUSQ004VEQU	60"w x 72.5"d	174 lbs.	\$2,476
96.5"w x 96.5"d	256 lbs.	\$3,382	Quest	JURD006VEQU	94.25"w x 94.25"d	316 lbs.	\$4,612
96"w x 50.5"d	257 lbs.	\$3,311	Quest	JURE008VEQU	96"w x 53"d	337 lbs.	\$4,551

PRODUCTS



Legacy Seat Style

Personal Space: 16.6"



Latitude Seat Style

Personal Space: 15.25"

Jupiter Cluster w/Bullnose Dur-A-Edge® Table Top Unit / Choose the seatstyle desired to create this unit. (Chairheaddimensions on p. 28)

2 Seat ADA Unit	Legacy	JUWL002DELEADA	47.63"w x 44"d	140	\$2,280	Latitude	JUWL002DELAADA
2 Seat Wall Unit	Legacy	JURE002DELE	23"w x 59.25"d	92	\$1,873	Latitude	JURE002DELA
4 Seat Round Unit	Legacy	JURD004DELE	61.5"w x 71.25"d	181	\$3,224	Latitude	JURD004DELA
4 Island Unit	Legacy	JURE004DELE	44"w x 59.25"d	155	\$2,808	Latitude	JURE004DELA
4 Seat Square Unit	Legacy	JUSQ004DELE	61.5"w x 71.25"d	164	\$2,998	Latitude	JUSQ004DELA
6 SeatRound Unit	Legacy	JURD006DELE	95.25"w x 95.25"d	292	\$5,401	Latitude	JURD006DELA
8 Seat Island Unit	Legacy	JURE008DELE	96"w x 59.25"d	320	\$5,536	Latitude	JURE008DELA

Jupiter Cluster w/Thin Dur-A-Edge® Table Top Unit / Choose the seatstyle desired to create this unit. (Chairheaddimensions on p. 28)

2 Seat ADA Unit	Legacy	JUWL002TPDLEAD	A 47.63"w x 44"d	140	\$2,280	Latitude	JUWL002TPDLAADA
2 Seat Wall Unit	Legacy	JURE002TPDLE	23"w x 59.25"d	92	\$1,873	Latitude	JURE002TPDLA
4 Seat Round Unit	Legacy	JURD004TPDLE	61.5"w x 71.25"d	181	\$3,224	Latitude	JURD004TPDLA
4 Island Unit	Legacy	JURE004TPDLE	44"w x 59.25"d	155	\$2,808	Latitude	JURE004TPDLA
4 Seat Square Unit	Legacy	JUSQ004TPDLE	61.5"w x 71.25"d	164	\$2,998	Latitude	JUSQ004TPDLA
6 SeatRound Unit	Legacy	JURD006TPDLE	95.25"w x 95.25"d	292	\$5,401	Latitude	JURD006TPDLA
8 Seat Island Unit	Legacy	JURE008TPDLE	96"w x 59.25"d	320	\$5,536	Latitude	JURE008TPDLA

Jupiter Cluster w/Vinyl Edge Table Top Unit / Choose the seat style desired to create this unit. (Chairheaddimensions on p. 28)

2 Seat ADA Unit	Legacy	JUWL002VELEADA	47.63"w x 44"d	138	\$2,094	Latitude	JUWL002VELAADA
2 Seat Wall Unit	Legacy	JURE002VELE	23"w x 59.25"d	92	\$1,678	Latitude	JURE002VELA
4 Seat Round Unit	Legacy	JURD004VELE	61.5"w x 71.25"d	181	\$2,895	Latitude	JURD004VELA
4 Island Unit	Legacy	JURE004VELE	44"w x 59.25"d	155	\$2,616	Latitude	JURE004VELA
4 Seat Square Unit	Legacy	JUSQ004VELE	61.5"w x 71.25"d	162	\$2,804	Latitude	JUSQ004VELA
6 Seat Round Unit	Legacy	JURD006VELE	95.25"w x 95.25"d	298	\$4,804	Latitude	JURD006VELA
8 Seat Island Unit	Legacy	JURE008VELE	96"w x 59.25"d	313	\$5,207	Latitude	JURE008VELA

Customer is responsible for compliance to federal, state and local ADA requirements.



45.75"w x 44"d	146	\$2,282	Encore	JUWL002DEENADA	44.5"w x 44"d	148	\$2,144
23"w x 55.5"d	98	\$1,875	Encore	JURE002DEEN	23"w x 53"d	100	\$1,737
63"w x 67.5"d	193	\$3,228	Encore	JURD004DEEN	60"w x 70.75"	197	\$2,952
44"w x 55.5"d	167	\$2,812	Encore	JURE004DEEN	44"w x 53"d	171	\$2,536
63"w x 67.5"d	176	\$3,002	Encore	JUSQ004DEEN	60"w x 70.75"d	180	\$2,726
91.5"w x 91.5"d	310	\$5,407	Encore	JURD006DEEN	92.5"w x 92.5"d	316	\$4,993
96"w a 55.5"d	344	\$5,544	Encore	JURE008DEEN	96"w x 53"d	352	\$4,992
45.75"w x 44"d	146	\$2,282	Encore	JUWL002TPDENADA	44.5"w x 44"d	148	\$2,144
23"w x 55.5"d	98	\$1,875	Encore	JURE002TPDEN	23"w x 53"d	100	\$1,737
63"w x 67.5"d	193	\$3,228	Encore	JURD004TPDEN	60"w x 70.75"	197	\$2,952
44"w x 55.5"d	167	\$2,812	Encore	JURE004TPDEN	44"w x 53"d	171	\$2,536
63"w x 67.5"d	176	\$3,002	Encore	JUSQ004TPDEN	60"w x 70.75"d	180	\$2,726
91.5"w x 91.5"d	310	\$5,407	Encore	JURD006TPDEN	92.5"w x 92.5"d	316	\$4,993
96"w a 55.5"d	344	\$5,544	Encore	JURE008TPDEN	96"w x 53"d	352	\$4,992
45.75"w x 44"d	144	\$2,096	Encore	JUWL002VEENADA	44.5"w x 44"d	146	\$1,958
23"w x 55.5"d	98	\$1,680	Encore	JURE002VEEN	23"w x 55"d	100	\$1,542
63"w x 67.5"d	193	\$2,899	Encore	JURD004VEEN	60"w x 70.75"	197	\$2,623
44"w x 55.5"d	167	\$2,620	Encore	JURE004VEEN	44"w x 53"d	171	\$2,344
63"w x 67.5"d	174	\$2,808	Encore	JUSQ004VEEN	60"w x 70.75"d	178	\$2,532
91.5"w x 91.5"d	316	\$4,810	Encore	JURD006VEEN	92.5"w x 92.5"d	322	\$4,396
96"w a 55.5"d	337	\$5,215	Encore	JURE008VEEN	96"w x 53"d	345	\$4,663



Receptacles

Cover it. Contain it. Sort it. Our receptacles are constructed to manage the dirty work. With options to make "taking out the trash" a breeze, we just made cleanliness the standard.

Liner With Casters Included
Specify Black or White Lettering On Swing Door
Satin Nickel Pull & Hinge
1 Year Warranty





Receptacle 80111DE



Receptacle 80100DE



Receptacle 80501



Receptacle 80501GN



Receptacle 80501WC



Receptacle 80109DE



Receptacle 80200DE



Receptacle 80140



Receptacle 80170



Receptacle 80171



Replacement Liner 91010



Sign Holder M2229

STANDARD FINISHES Bestselling colors are shown. Additional options may be available on pages 80-84.



Print reproduction may impact color representation. Samples may be available.


PRODUCTS

Door Style Dur-A-Edge® Receptacles / 35 gallon. Specify black or white lettering on swing door.				
Thank You Door	80100DE	26"w x 26"d x 43.25"h	152 lbs	\$1,979
Thank You Door Double	80200DE	26"w x 47"d x 43.25"h	312 lbs	\$3,165
Shelf Top Self Edge Receptacles / 35 g	gallon. Specify black or wh	nite lettering on swing door.		
Thank You Door	80501	23"w x 23"d x 41.5"h	146 lbs	\$1,173
Shelf Top Self Edge Receptacles / 35 g	gallon. Quick Ship.			
Graphite Nebula w/black lettering	80501GN	23"w x 23"d x 41.5"h	165 lbs	\$1,138
Wild Cherry w/white lettering	80501WC	23"w x 23"d x 41.5"h	165 lbs	\$1,138
Drop Top Receptacles / 35 gallon. Dro	p top is 8" in diameter on	80111 & 8" x 8" on 80109. Drop t	top is 10" diameter on 8	30171.
Round Dur-A-Edge®Opening	80111DE	26"w x 26"d x 48"h	144 lbs	\$2,429
Square Dur-A-Edge® Opening	80109DE	26"w x 26"d x 48"h	179 lbs	\$2,429
Silver Metal Frame	80171	28"w x 28"d x 46"h	81 lbs	\$1,736
SilverHammertone Frame	80170	28"w x 28"d x 46"h	81 lbs	\$1,736
Recycling Receptacle / 23 gallon. Specify black or white lettering on swing door.				
Three Stream w/Recycle Door	80140	18"w x 49"d x 42"h	300 lbs	\$2,566
Replacement Liner With 3 Casters / 35 gallon – for all receptacles except 80140 & 80170				
35 Gallon	91010	19.5"w x 19.5"d x 29.5"h	15 lbs	\$223
Metal Sign Holder / Use signage to support composting efforts / attaches with #5x 3/4" screws.				
Silver Sign Holder	M2229	4"w x 8"h	3 lbs	\$40

Outdoor

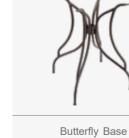
The forecast changes. The good news is Plymold offers a completely coordinated set of outdoor products to withstand rain or shine.

Steel Mesh
3 Year Structural Warranty
1 Year Finish Warranty











STANDARD FINISHES

Outdoor Metal /



Print reproduction may impact color representation. Samples may be available.

PRODUC	1.0

Seating /	Must purchase in	carton	quantities.	Stackable.
-----------	------------------	--------	-------------	------------

•					
Caredo Armchair	2171100-0450	24"w x 25"d x 35.5"h	16 lbs ea	4 pc/ctn	\$279
Caredo Barstool	2170300-0450	22.5"w x 33"d x 46"h	19 lbs ea	2 pc/ctn	\$363
Complete Tables /					
ADA Table	2223648-0150	36"w x 48"d x 30"h	84 lbs		\$1,247
Solid Table Tops / All	tops have a 1-9/16" umbrella	hole that accepts a 1-1/2" diar	neter umbrella p	ole.	
30" Square	2213030-0150	30"w x 30"d	22 lbs		\$423
36" Square	2213636-0150	36"w x 36"d	32 lbs		\$488
30" Round	2213000-0150	30"w x 30"d	16 lbs		\$448
36" Round	2213600-0150	36"w x 36"d	26 lbs		\$506
Bases /					
Small Butterfly Base Recommended for 30"R and 30"x30" Table Tops	2342700-0150	30" Dining Height	14 lbs		\$206
Large Butterfly Base Recommended for 36"R and 36"x36" Table Tops	2343700-0150	30" Dining Height	16 lbs		\$222
Small Spun Base Recommended for 30"R and 30"x30" Table Tops	2335700-0150	42" Pub Height	42 lbs		\$635
Large Spun Base Recommended for 36"R and 36"x36" Table Tops	2334700-0150	42" Pub Height	54 lbs		\$656

Technical Info

Tables / All available table styles are shown.

Solid Wood	Dur-A-Edge®	Dur-A-Edge [®] Thin Profile
	/	
E5 Eased 1/4" Radius Corners	Standard 1.5" Radius Corners	Standard 7/16" Radius Corners
Wood Edge	Self Edge	Vinyl Edge

Standard

3" Radius Corners

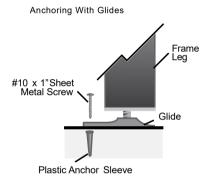
1/16" Overlay Edge

Standard

3" Radius Corners

1/4" Inlay Edge

Table Size	Seating Per Table Top
24" x 24"	2
24" x 30"	2
30" x 30"	2-4
30"R	2-3
30" x 48"	4
30" x 60	6
36" x 36"	4
36"R	4
42" x 42"	4
42"R	4-5
48"R	5-6
60"R	7-8



Thread-In Glides can be adjusted to level.

A Edge

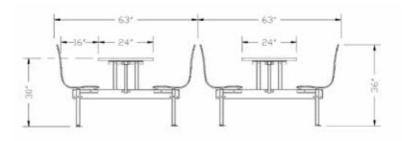
1" x 1.25"

1" Mitered Corners

Technical Info

Contour Booths / Recommended booth openings and arrangements.

Contour Booths

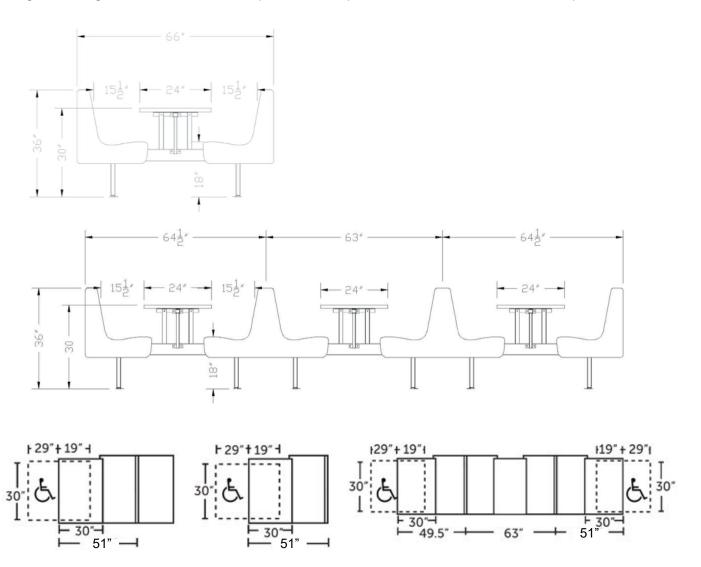


Allow 2" space between back to back units to allow for seat back flex.

Color Court Booths /

Recommended booth openings and arrangements.

Customer is responsible for compliance to federal, state and local ADA requirements.



Laminate / All available laminate options are shown.



Laminate / All available laminate options are shown.



Vinyl Upholstery / Vinyls included have been tested to exceed 100,000 double rubs.



Fabric / Only available on metal frame upholstered booths.



Print reproduction may impact color representation. Samples may be available. Finishes are subject to change.

Passion /

Fabric / Only available on metal frame upholstered booths.

Continuum /



Stains / As a natural product with unique qualities, wood grain may impact final color.



Composite Colors /

Dur-A-Edge® Colors / Colors are UV stablized

Vinyl Edge Colors /



Placing Orders

All purchase orders must be submitted in writing via fax, e-mail, U.S.mail, or through plymoldessentials.com. Each purchase order must be on letterhead and bear buyer's signature. No verbal orders will be accepted. To avoid duplication of a faxed order, do not mail a confirming copy. Orders cannot be scheduled for production until all questions and credit terms relating to the order are satisfied. Once all information is received and approved, the order will be entered into the production schedule. If you are ordering based on a Plymold quote, include the quote number on your purchase order.

E-Commerce Orders

All products in the Essentials catalog are available to order at PlymoldEssentials. com. Online orders require credit card payment and can be cancelled within 24 hours of placing the order by contacting customersupport@ plymoldessentials.com. If you have an existing Plymold account you can set up an e-commerce account to receive current discounts and payment terms. E-mail customersupport@ plymoldessentials.com for instructions.

Pricing

Prices shown are List, F.O.B. plant in U.S. dollars. Prices are subject to change without notice. Plymold reserves the right to charge tariffs on applicable items if tariffs are increased after catalogs are printed. In the event a product is listed at an incorrect price due to typographical error or error in pricing information received from our suppliers, Plymold shall have the right to refuse or cancel any orders placed for product listed at the incorrect price.

FOB Terms

All orders ship prepaid, with freight charges added to the invoice unless otherwise requested. All merchandise is F.O.B.Minnesota unless otherwise noted. F.O.B.points are subject to change without notice.

Minimum Order Charge

Plymold assesses a minimum order charge of \$100 net for any order less than \$2,000 list. Orders for replacement parts only must be at least \$50 net excluding tax and shipping. Replacement orders less than \$50 will be assessed a surcharge equal to the difference of \$50 and the net product total. There is no minimum charge for orders placed on plymoldessentials.com.

Billing

Invoices will be e-mailed, faxed or mailed to the customer on the next businessday following shipment. All invoices must be settled in US Dollars (USD). Past due accounts are subject to a finance charge of 1.5% per month. Customer will be responsible for any costs incurred in the event that the account is placed for collection.

Changes/Cancellation

Any changes or cancellations to orders must be received either via fax or e-mail. No verbal changes or cancellations will be accepted. If a change or cancellation occurs after the order is released, the customer will be responsible for all costs incurred prior to the receipt of the change or cancellation.

Plymold reserves the right to cancel any previously acknowledged order without penalty if written notice is given 30 days prior to the scheduled ship date.

Plymold reserves the right to cancel any order at any time without penalty if order fulfillment is prevented by factors beyond our control. These factors include but are not limited to: labor strikes, accidents, natural disasters and vendor non-performance.

Lead Times

Plymold manufactures product to order. Lead time is contingent upon raw material availability and current manufacturing capacity levels. We will make every effort to meet requested lead times. Scheduled ship dates are included on order acknowledgements. Plymold will not be held responsible for monetary damages resulting from orders shipping after scheduled ship date.

Product Specifications

Plymold reserves the right to continually improve our product. These changes may result in some deviation from printed materials or previous shipments. These design changes are not cause for cancellation and do not relieve the customer of responsibility of payment.

All weights are approximate. Dimensions and drawings are nominal, accepted trade practice permits up to 1/2" per dimension trimming allowance on tabletops. Wall benches and corner booths are manufactured ½" to 1" short of customer supplied dimensions in order to assist with variances in construction, and to ensure the finished product will fit inside of the specified space. If an exact fit is requested, Plymold will require our Field Services Team to install the product and the cost will be added to the quote.

Colors & Finishes

All standard upholstery, stain and other finish options are shown in our catalog. Given the variations in the printing process and individual user's monitor settings the finishes shown in the catalog and online should be used for reference only. If a color sample is required, go to Plymoldessentials.com or contact customer service to request samples. Standard colors and finishes are subject to change without notice.

Wood is a natural product and variations in grain patterns and wood color will occur from piece to piece and within one run. Every species of wood has natural characteristics unique to the tree from which it came from. These characteristics define the beauty of natural wood products. While we strive to obtain the most consistent grain and coloration available for each species, due to the uniqueness inherent in a wood product, we are not responsible for variations within your natural wood order.

Matching Prior Orders

If you wish to match a previous order, clearly indicate that on your purchase order. Include original invoice number, purchase order number, ship date of previous order, and company ordered from. Occasionally materials and components may no longer be availableand we will communicate this to the customer. In the event that a customer needs to match a stain from a previous order and it is no longer part of our standard offering, a custom stain charge will be assessed. Matching upholstery is difficult due to product use and dye lot changes. Plymold cannot guarantee an exact match on upholstered items.

Order Acknowledgements

All purchase orders will be acknowledged by Plymold upon entry. Please verify that the acknowledgement matches your original order.

Order Storage

Plymold has a limited capacity to warehouse customer orders past the scheduled ship date. Plymold will hold a completed order for one (1)week without charge. Any orders held longer than one (1) week past the ship date will incur a storage charge of \$25 per day.

Held Orders

All requests for orders to be put on hold must be sent via fax or e-mail to Plymold. All orders that have not been manufactured or those that do not require the purchase of additional materials will be put on hold for a maximum of two (2) weeks. If Plymold is not contacted within the two (2) week period after the initial Hold Request, Plymold reserves the right to cancel the order without notification. If merchandise has been manufactured or purchased, Plymold will delay shipment of merchandise a total of one (1)week from the originally scheduled ship date.

Dispute Resolution

Any claim or dispute arising from, or relating to, a Good, or Service provided on this order will be (a)governed by the laws of the State of Minnesota, United States of America, without regard to its conflicts of law provisions, and (b) must only be litigated in a federal or state court of competent jurisdiction in Dakota County, Minnesota.

Quality Policy

We are committed to providing quality products and services that meet or exceed customer requirements to the markets we serve. We strive to accomplish this by utilizing continuous improvement methods, innovation, technology, and teamwork.

Warranty

Plymold warrants all products that they manufacture and/or market to be free from defects in material and workmanship under normal usage and service for one (1) year from date of purchase shown on our commercial invoice. Customer assumes responsibility for normal wear and tear. This agreement excludes all products or component parts that in the opinion of Foldcraft Co. have been subject to neglect, misuse, alteration, accidental damage, failure to complete regular maintenance, or improper installation. Some products have extended warranties. Refer to specific price list pages to determine if an extended warranty applies. Warranty on upholstery is governed solely by the guarantee or warranty of the producing mill. Warranty on solid wood table tops will be affected by moisture conditions and usage. Solid wood table tops must be stored and used in environments with relative humidity in the range of 35% to 50%. Exposure to relative humidity outside this range will cause the product to warp, check or crack, resulting in loss of warranty coverage. If it has been determined that a product is found to be defective within the warranty period, and the product had been properly installed and maintained by the purchaser, Plymold will use their discretion as to whether to replace or repair the product or component without charge.

Plymold's warranty does not cover products or components that have been repaired or altered by someone other than the manufacturer. Any field repairs must be preapproved by the factory in order to maintain coverage of the Plymold warranty. Plymold is not liable for injury, loss or damage, whether direct, consequential or incidental, to persons or property arising out of the purchaser's use, or of any inability to use covered product.

Returns

Because Plymold product is built to order with unique configurations for each customer, returns are generally not accepted. Returns are only accepted at the discretion of Plymold and products cannot be returned without authorization. Approved returns are subject to a minimum 50% restocking charge. Actual charges will be determined at time of return authorization. Unauthorized returns will be refused at customer expense. All return freight charges must be prepaid by the customer. Any damages that occur in transit when returned to the factory will be communicated to the customer. The customer is responsible for filing a freight claim with the carrier.

Care & Maintenance

Periodic maintenance is necessary to ensure long term durability and customer satisfaction. Buyers must therefore advise end users of the following:

If a product shows signs of structural failure (i.e. hardware), Plymold recommends removing the piece from service immediately. Perform a thorough inspection of each product once a month. Particular care should be taken in inspecting all joints for loosening. One loose joint will put extra pressure on other joints, resulting in all joints loosening, which may eventually cause the product to fail. In the event that any joints become loose, take product out of service immediately and replace or repair using only factory authorized parts and methods prior to putting the product back into service. Care should be taken when handling product for any reason. The product should not be dropped on the floor from any height, particularly when cleaning the floor and placing the product on a table/bar. If the product is dropped it will result in the finish chipping and the product possibly breaking.

Wood - We recommend cleaning all wood furniture with liquid cleaner-wax combination. Do not use abrasive household cleaners. Water spills on wood surface should be wiped off immediately. NEVERCLEANANY WOOD PRODUCT (CHAIRS, BARSTOOLS, WOOD TABLES, BENCHES, TRIM) WITH ANY WATER BASED CLEANING SOLUTION OR WATER ITSELF.

Cleaning any wood surface with water or a water based solution will result in the wood grain and finish lifting and peeling. We suggest educating all employees on how to clean the wood furnishings appropriately to ensure the longevity and beauty of the product. Wood furnishings should not be subject to extreme temperature, particularly heat or moisture, or placed near cooking facilities which will also result in finish lifting and peeling. People should never stand on products in place of a step stool or ladder.

Laminate - To remove stains, wipe the surface with a damp cloth using soap or liquid detergent. Remove stubborn stains with a damp paste of baking soda. Leave on for a minute and then blot away. Abrasive cleaners should not be used. Acid based products spilled on the surface should be wiped off immediately, and then rinsed.

Vinyl Edge and Dur-A-Edge® - Use a liquid detergent suitable for cleaning vinyl. After cleaning, wipe the surface with a cloth dampened with warm water.

Vinyl Upholstery - Refurb, a Plymold exclusive cleaning product, is available at PlymoldEssentials.comand is our recommended method for cleaning vinyl upholstery. A solution of 10%household liquid dish soap with warm water may be used for light soiling. This solution may be used along with a soft bristle brush for more persistent soiling. Wipe away the residue with a water dampened cloth.

Painted Metal - Wipe with a damp cloth. For stubborn stains and grease, use a solution of mild dish soap and water. Composite / Fiberglass - Remove ordinary dirt and smudges with a mild dish soap and warm water solution. Rinse with a water dampened cloth. Dry with a clean soft cloth or towel. Heavy soiling can be removed with the following non-abrasive household cleaners and a soft cloth.

- Formula 409® All Purpose Spray Cleaner
- · Fantastik® Spray Cleaner
- · Other similar household cleaners

Rinsecleaned area with a water dampened cloth. Dry with a clean soft cloth or towel.

Shell Seats- Clean with warm water and household detergent. Use non-abrasive household cleaner.

NOTE: Warranty may be voided if proper care and maintenance procedures are not followed.

Credit & Payments

Credit Terms

For customers doing regular business with Plymold, credit terms can be established. Plymold's standard payment terms for qualifying customers with a strong financial background are Net 30 days. The billing period begins from the date of invoice. Credit terms are determined on an orderby-order basis and are subject to change based on size and complexity of the order as well as the customer's payment history. Orders will not be processed if an account is delinquent. Past due accounts are subject to finance charges of 1.5%per month. Customer will be responsible for any costs incurred in the event that the account is placed for collection. If you have any questions pertaining to your account please contact the Corporate Credit Manager at 507-789-8333 ext. 8248

Forms of Payment

The following forms of payment are accepted:

- · Prepayment by company check
- Credit Card (Visa, Mastercard & American Express)
- · Bank Wire Transfer

All orders are made to order; therefore, all credit requirements must be satisfied before the order is placed into production.

Tracking Information

Plymold will be happy to trace your shipment, or you can contact the carrier directly.

YRC800.610.6500

Taylor Truck Line 800.962.5994

Shipping & Delivery

Plymold Freight Program

Plymold has negotiated special freight rates with selected carriers as an added benefit to our customers. Plymold's preferred carriers include YRC and Taylor Trucking. If you have a preferred carrier, please note it on the purchase order and we will try to accommodate your request. If no carrier is requested, one of Plymold's preferred carriers will be used to ship the order. The carrier and pro number are assigned at the time of order entry and appear on your acknowledgement.

Freight rates include tailgate delivery only. Time specific and other special delivery requirements are available for an additional cost. Freight quotes are valid for 30 days and are only valid if the freight charges are prepaid and added to your invoice. Plymold will handle any freight claims that may arisewhen you use one of our preferred carriers. If an order is shipped via a customer specified carrier, all tracking information and freight claims will be handled between the customer and the carrier.

Scheduled Delivery

Ship dates are shown on all sales order acknowledgements. Best efforts are made to schedule each order based on customer requirements, material availability, and capacity. Shipment of an order may be delayed if credit terms have not been satisfied. Scheduled ship dates are subject to change due to strikes, accidents, material availability and other factors beyond our control.

Collect Shipments

Collecting shipments via your specified carrier is also an option. Provided your carrier services our facility, we will make arrangements for pick up but cannot guarantee the rate you will receive.

Will Call Pickups

Customer pick-ups can be made at our Kenyon facility. You will be notified when your shipment is available. We request that you pick up your order promptly following its availability. Completed orders will be held for a maximum period of one week. After that time storage charges will be assessed tthe rate of \$25 per day.

Freight Claims

Plymold will file all freight claims when such issues arise with Plymold preferred carriers. Inspect your shipment carefully upon receipt. Should your shipment arrive damaged, incomplete or overstated, make appropriate notations on delivery receipt. Report product and / or quantity discrepancies to the carrier and to the Plymold Quality Claims Representative within 15 calendar days of receipt to allow for inspections and prompt issue resolution. When claim issues arise with customer designated carriers, customer is responsible for filing freight claims.

Plymold Quality Claims Representative - 1.800.759.6653 for claims related issues or questions.

California Proposition 65

Warning

Foldcraft Co. now labels our products in accordance to the Safe Drinking Water and Toxic Enforcement Act of 1986, also known as California Proposition 65. The intended purpose of the Proposition is to inform California's citizens of the potential exposure to chemicals known to cause cancer, birth defects or other reproductive harm, and to protect state drinking water sources from such chemicals.

Proposition 65 requires businesses to notify Californians of potential exposure to chemicals in products they purchase, or exposure to chemicals that are released into the environment. Any company that operates or sells products in California or manufactures or distributes products that may be sold in California is subject to this regulation.

The California Office of **Environmental Health Hazard** Assessment (OEHHA) is required to annually publish a list of chemicals that they have determined to be a carcinogen or reproductive toxicant. Of over 800 chemicals or ingredients currently on the list, many are naturally occurring and / or synthetic chemicals, including additives or ingredients in common household products, foods, drugs, dyes and solvents.

Also included on the list are common by-products of furniture production, such as wood dust and leather dust. A chemical used in the furniture industry as a flame retardant to meet California's TB 177 upholstery flammability standard, was recently added to the OEHHA chemical list and requires notification under Proposition 65.

Under ideal circumstances, we would only label those products that we knew were being shipped to California. However, due to the nature of the foodservice saleschannel, it is difficult for us to identify which products would ultimately be bought, sold or brought into California. To ensure that we are in compliance with the regulation, all of our products will be labeled. Failureto include a warning could result in a civil penalty.

The following products contain chemicals covered under California's Proposition 65. **Bench Units** Cluster Seating - Chair Heads Contour Seats Court Seats Metal Chairs & Stools Casegoods & Cabinets Tables & Counters - Solid Wood & Laminate Upholstered Furniture: Booths, Wall Benches, Banquettes, Chairs,

Sofas, Loveseats Wood Bases Wood Booths Wood Chairs & Stools

The level of risk that triggers the need for a Prop 65 label, as defined for chemicals listed as carcinogens, is when a person exposed to that chemical above the "no significant risk level" for 70 years would have more than a "one in 100,000" chance of developing cancer as a result of the exposure.

The fact that a product bears a Proposition 65 warning does not mean by itself that the product is unsafe. Proposition 65 can be thought of as a "right to know" law rather than a product safetylaw. The intention of the regulation is that Californians have the right to know when they are exposed to chemicals that may potentially cause cancer or reproductive harm.

We want to assure you that Foldcraft always has the best interests and safety of our customers and employees in mind. We will continue to challenge our organization to ensure that we achieve the highest level of quality and safety possible. Thank you for your continued support.







CONTÁCTANOS

ventas@oficemart.mx



MXL. (686) 558 7874 TJN. (664) 689 2823 ENS. (646) 144 6382